

TEL (312) 603-0996 FAX (312) 603-9788 WEB cookcountyclerk.com

FOR IMMEDIATE RELEASE: November 7, 2016

Nick Shields: 312.603.6952 nick.shields@cookcountyil.gov

James Scalzitti: 312.603.0991 james.scalzitti@cookcountyil.gov

Clerk Orr gives Election Day tips, trends

All forms of pre-Election Day voting shatter records

More than 1.5 million suburban Cook County residents – a record number for a presidential election – are registered to vote in tomorrow's Presidential General Election, according to Cook County Clerk David Orr.

"A true winner this election season is Early Voting," Orr said. "About 26% of Cook County's 1.5 million registered voters have already voted. That's a historic way to celebrate the 10th anniversary of Early Voting in Illinois."

	2008 Total	2012 Total	2016 Total (unofficial)	% Increase 2012-2016
Registered Voters	1,436,811	1,416,881	1,512,190	6.7%
Early Voting	226,084	228,695	315,875*	38.1%
Grace Period Voting	4,197	8,212	10,990*	33.8%
Mail Voting Returned/Applications	27,727/33,076	36,754/43,129	69,270/113,375**	88.5%
Total Pre-Election Ballots	258,008	273,661	396,135	44.8%
Total Ballots Cast	1,056,242	1,001,693	tbd	tbd
% Pre-Election Ballots	24.4%	27.3%	tbd	tbd
Overall Turnout	73.5%	70.7%	tbd	tbd

*As of 11/6/16 at 3 p.m. Grace period and Early Voting continue on 11/7. **As of 11/6/16. Mail ballots postmarked by 11/8 can be received until 11/22.

An election information notice was mailed to all registered voters last month. Voters are not required to show their voter ID card before voting, but it does list useful information including the voter's precinct, polling location and voting districts. Voters can also check their registration status, precinct, polling place and sample ballot at the Clerk's website, cookcountyclerk.com/VoterInfo, or via the Clerk's mobile site, m.cookcountyclerk.com.

Here are some standout statistics about tomorrow's election:

- 1,512,190 registered voters in suburban Cook County (1,416,881 in the 2012 Presidential Election)
- 175 candidates in 117 contests, 65% of which are uncontested
- 8,600 election judges, working in 1,031 polling places
- 315,875 ballots cast during in-person early voting through Sunday, comparable to 228,695 total early votes in 2012
- The vast majority about 65.2 percent -- of early voters have been older than 50; Voters older than 60 have made up 43.6 percent of early voters
- Women have made up about 57.6 percent of all suburban Cook County early voters
- The five busiest early voting locations through Sunday were: Orland Township (14,280); Evanston Civic Center (14,082); Arlington Heights Village Hall (13,569); Oak Park Village Hall (12,016); Northbrook Village Hall (11,969).
- Recent Presidential turnout in suburban Cook County:

2012: 70.7%2008: 73.5%

0 2004: 74.3%

ELECTION DAY REGISTRATION

This is the first Presidential General Election to offer Election Day Registration. Voters who are not registered to vote can register and vote at their home precinct **only**, on Election Day. Any voter who is not registered and needs to know where to go to register and vote on Election Day can just go to **cookcountyclerk.com/VoterInfo** to search by address for their polling place. They need to go to their home precinct to register and vote on Election Day if they are not already registered.

Voters planning on registering to vote or updating their voter information on Election Day must bring two forms of ID, one with current address. No photo ID is necessary.

ELECTION RESULTS

Election results for suburban Cook County, not including Chicago, will be available at: cookcountyclerk.com.

After polls close on Election Night, the Cook County Clerk's office tabulates and displays unofficial vote totals that include: all early votes; all mail ballots received by Election Day; and all ballots cast in the precincts on Election Day. Precinct- and township-level results are not available on Election Night.

The Clerk's office will tabulate all mail ballots received within two weeks of Election Day if they are postmarked by November 8 and all provisional ballots that are verified. By statute, Illinois election authorities have up to three weeks to certify election results.

ELECTION DATA

<u>Election data</u> including voter registration statistics, turnout history, and Post-Election <u>Reports from previous elections</u> to 2008 are available at the Clerk's website. Maps which show where voters cast their ballots throughout Cook County, as well as other election data from the past four elections, can be found in the <u>Map Room</u> section of the Clerk's website.

OVERLAPPING DISTRICTS

Many district boundaries overlap with another election jurisdiction. In those situations, election night vote totals must be combined from different websites. A handy overlapping district chart is included in the press packet to help guide your coverage.

MEDIA CREDENTIALS AND GUIDELINES

Members of the media **do not need a paper credential** provided by the Clerk's office to visit, film or photograph suburban Cook County precincts. However, election judges will require news reporters, photographers and TV crews to show a government-issued or company identification card. Please remember interviews cannot be conducted inside the polling place.

PHONE NUMBERS

Media inquiries – Nick Shields	312.603.6952 312.802.4639
Media inquiries – James Scalzitti	312.603.0991 312.835.0817
Voter help line – English	312.603.0906
Voter help line – Spanish	312.603.6767
Voter help line – Hindi	312.603.6743
Voter help line – Chinese	312.603.6769
Voter help line – Polish	312.603.6770
Help line for voters with disabilities	312.603.0929
TDD (for voters with hearing disabilities)	312.603.0902
Legal hotline	312.603.0236
Facebook	facebook.com/ClerkOrr
Twitter	@cookcountyclerk

###



Suburban Cook County November 8, 2016 Election Quick Facts

• Registered Voters: 1,512,190

Precincts: 1,599Polling Places: 1,031Election Judges: 8,600

Races:

41 contested76 uncontested

o Total: 117

• Candidates on Ballot:

o 175 candidates

o Judicial Retention: 58

Total: 175 without judicial retention candidates
 Total: 233 with judicial retention candidates

Constitutional Amendment Question: 1

Referenda: 46

Write-in Candidates: 34

• Ballot Styles: 382

• Townships voting in suburban Cook County: 30

SUBURBAN COOK COUNTY PRESIDENTIAL GENERAL ELECTION TURNOUT

Election	November 2008	November 2012	November 2016
Registered Voters	1,436,210	1,416,811	1,512,190
Turnout	1,056,242 73.5%	1,001,693 70.7%	N/A

Suburban Cook County Voter Registration in Presidential Elections by Township

	# of Registered Voters			
Township	Nov. 2008	Nov. 2012	Nov. 2016	% Change 2012-2016
Barrington	10,007	10,458	11,386	8.87%
Berwyn	25,696	24,622	28,079	14.04%
Bloom	56,014	53,057	54,537	2.79%
Bremen	68,307	66,675	68,961	3.43%
Calumet	11,246	11,040	11,599	5.06%
Cicero	26,824	27,820	30,971	11.33%
Elk Grove	45,353	45,101	48,776	8.15%
Evanston	47,062	44,477	48,765	9.64%
Hanover	42,294	44,512	49,871	12.04%
Lemont	13,134	13,798	15,107	9.49%
Leyden	43,974	43,940	47,880	8.97%
Lyons	62,509	61,777	67,056	8.55%
Maine	75,645	75,670	81,715	7.99%
New Trier	39,490	39,887	41,577	4.24%
Niles	63,411	63,337	68,838	8.69%
Northfield	57,271	57,429	61,155	6.49%
Norwood Park	15,447	15,096	16,251	7.65%
Oak Park	35,549	34,628	37,180	7.37%
Orland	65,884	65,867	69,263	5.16%
Palatine	61,808	61,497	66,786	8.60%
Palos	33,172	33,015	34,635	4.91%
Proviso	90,903	86,435	91,702	6.09%
Rich	51,423	50,838	53,150	4.55%
River Forest	7,592	7,638	8,002	4.77%
Riverside	10,474	10,338	11,114	7.51%
Schaumburg	70,084	70,097	75,648	7.92%
Stickney	19,213	19,233	21,104	9.73%
Thornton	109,744	104,222	105,467	1.19%
Wheeling	87,454	86,839	92,738	6.79%
Worth	89,226	87,468	92,877	6.18%
Suburban Total	1,436,210	1,416,811	1,512,190	6.73%

Suburban Cook County Registration and Voter Turnout 1990 - 2016

General Elections

Year	Registered Voters	Ballots Cast	Percent Turnout
1990	1,245,107	657,674	52.8%
1992*	1,399,886	1,062,229	75.9%
1994	1,272,630	632,598	49.7%
1996*	1,328,808	872,447	65.7%
1998	1,262,137	680,917	53.9%
2000*	1,308,940	954,769	72.9%
2002	1,365,947	697,872	51.1%
2004*	1,378,159	1,024,867	74.3%
2006	1,349,371	680,696	49.7%
2008*	1,436,210	1,056,242	73.5%
2010	1,370,186	719,090	52.5%
2012*	1,416,811	1,001,693	70.7%
2014	1,398,724	696,403	49.8%
2016*	1,512,190	n/a	n/a

^{*}Presidential years

Primary Elections

Year	Registered Voters	Ballots Cast	Percent Turnout
1990	1,248,996	377,715	30.2%
1992*	1,185,460	476,517	40.2%
1994	1,270,171	355,620	28.0%
1996*	1,216,588	309,772	25.5%
1998	1,348,524	322,970	23.9%
2000*	1,219,409	282,041	23.1%
2002	1,313,943	438,844	33.4%
2004*	1,295,632	406,115	31.3%
2006	1,383,846	345,970	25.0%
2008*	1,350,580	585,449	43.3%
2010	1,439,415	367,688	25.5%
2012*	1,394,649	329,537	23.6%
2014	1,451,593	232,088	16.0%
2016*	1,443,261	701,525	48.6%

^{*}Presidential years

Turnout - Primary v. General

Year	Primary	General	Difference
1990	30.2%	52.8%	22.6%
1992*	40.2%	75.9%	35.7%
1994	28.0%	49.7%	21.7%
1996*	25.5%	65.7%	40.2%
1998	23.9%	53.9%	30.0%
2000*	23.1%	72.9%	49.8%
2002	33.4%	51.1%	17.7%
2004*	31.3%	74.3%	43.0%
2006	25.0%	49.7%	24.7%
2008*	43.3%	73.5%	30.2%
2010	25.5%	52.5%	27.0%
2012*	23.6%	70.7%	47.1%
2014	16.0%	49.8%	33.8%
2016*	48.6%	n/a	n/a

^{*}Presidential years





Election Day Contact Information

These phone numbers apply to **suburban** Cook County precincts **ONLY**!

Media Inquiries Nick Shields 312.603.6952

312.802.4639

James Scalzitti 312.603.0991

312.835.0817

Legal

To report voter fraud or irregularities 312.603.0236

Automated Directory 312.603.0906

Election Information cookcountyclerk.com/Elections

* Polling place location

* Other voter services

Voter Verification 312.603.0239

Status Check cookcountyclerk.com/VoterInfo

Election Information Spanish 312.603.6767

Polish 312.603.6770 Chinese 312.603.6769

Hindi 312.603.6743

Disabled Voters

Hospitalized Voters, Curbside Voting 312.603.0929

TDD

Hearing Impaired 312.603.0902

Election Results cookcountyclerk.com

Facebook facebook.com/ClerkOrr

Twitter @cookcountyclerk



Media Guidelines for November 8, 2016 Election

Attention: Reporters, photographers and TV news crews

If any member of the media plans to visit a suburban Cook County polling place on Election Day, please follow these guidelines:

- Upon entering the polling place, introduce yourself to the election judges before conducting any interviews or taking any photographs.
- Provide proof of your media status preferably a press pass with photo. Business cards will also be accepted. (The Clerk's office no longer issues media credentials.)
- All interviews must be conducted outside the polling place, so as not to disturb voting.
- Photos and videos can be taken inside the precinct. However, you may not take shots of a voter making their choices on a paper or touchscreen ballot.
- Please ask first, and respect voters and poll workers who say they do not want to be interviewed
 or photographed.

The Clerk's office explains these rules to election judges during training. If you encounter resistance, contact Nick Shields, 312.603.6952, or James Scalzitti, 312.603.0991.





Write-in candidates: November 8, 2016 Presidential Election

To be eligible as a write-in candidate in Illinois, a person must file paperwork with the county clerk or election authority in each jurisdiction where his or her name will appear on the ballot.

President and Vice President of the United States

Joann Breivogel

Darrell Castle & Scott Bradley

Duff Cooper Smith

Ben Hartnell

Tom Hoefling

Laurence Kotlikoff & Edward Leamer

Jonathan Lee

Joseph A Maldonado

Kevin P McKee

Evan McMullin

Laio Morris

Matthew Roberts

Marshall Roy Schoenke & James Creighton

Mitchell, Jr.

Phillip Seeberg

David G Stack

James T. Struck

Roy Wayne Tyree

Mary A. Vann

United States Senator

Jim Brown

Susana Sandoval

Eric Kufi James Stewart

United States Congress, 3rd District

Diane Harris

Representative in Congress, 5th District

Michael "MJ" Krynski

Representative in Congress, 9th District

Susanne Atanus

David Williams

Representative in Congress, 10th District

Joseph William Kopsick

State Senator, 10th District

Jonathon Luers

State Representative, 43rd District

Richard Evans

State Representative, 52nd District

Chris Bauman

Recorder of Deeds

Phil Collins

Judge, 1st Subcircuit, (Hopkins Vacancy)

Maryam Ahmad





Referenda: November 8, 2016 Presidential Election

Title	Question
Proposed Amendment to the Illinois Constitution	NOTICE THE FAILURE TO VOTE THIS BALLOT MAY BE THE EQUIVALENT OF A NEGATIVE VOTE, BECAUSE A CONVENTION SHALL BE CALLED OR THE AMENDMENT SHALL BECOME EFFECTIVE IF APPROVED BY EITHER THREE-FIFTHS OF THOSE VOTING ON THE QUESTION OR A MAJORITY OF THOSE VOTING IN THE ELECTION. (THIS IS NOT TO BE CONSTRUED AS A DIRECTION THAT YOUR VOTE IS REQUIRED TO BE CAST EITHER IN FAVOR OF OR IN OPPOSITION TO THE PROPOSITION HEREIN CONTAINED.) WHETHER YOU VOTE THIS BALLOT OR NOT YOU MUST RETURN IT TO THE ELECTION JUDGE WHEN YOU LEAVE THE VOTING BOOTH. CONSTITUTION BALLOT PROPOSED AMENDMENT TO THE 1970 ILLINOIS CONSTITUTION Explanation of Amendment The proposed amendment adds a new section to the Revenue Article of the Illinois Constitution. The proposed amendment provides that no moneys derived from taxes, fees, excises, or license taxes, relating to registration, titles, operation, or use of vehicles or public highways, roads, streets, bridges, mass transit, intercity passenger rail, ports, or airports, or motor fuels, including bond proceeds, shall be expended for other than costs of administering laws related to vehicles and transportation, costs for construction, reconstruction, maintenance, repair, and betterment of public highways, roads, streets, bridges, mass transit, intercity passenger rail, ports, airports, or other forms of transportation, and other statutory highway purposes, including the State or local share to match federal aid highway funds. You are asked to decide whether the proposed amendment should become part of the Illinois Constitution. For the proposed addition
Countywide, Merge Offices	of Section 11 to Article IX of the Illinois Constitution. Shall the Office of the Cook County Recorder of Deeds be eliminated and all duties and responsibilities of the Office of the Cook County Recorder of Deeds be transferred to, and assumed by, the Office of the Cook County Clerk by December 7, 2020?
Countywide, Earned Sick Time Village of Barrington, Construct Underpass	Shall Illinois enact the Earned Sick Time for Employees Act which will allow Illinois workers to earn up to 40 hours of sick time a year to take care of their own health or a family member's health? Shall the Village of Barrington spend public funds to construct an underpass beneath the railroad tracks on Northwest Highway (US Route 14) east of Route 59 and/or rerouting Lake Zurich Road through Citizen's Park and the Barrington Library property?

Village of Broadview, Term Limits	Shall the terms of office for those persons elected to the office of Village President in the Village of Broadview, at the April 4, 2017 consolidated election, and at each election for said office thereafter, be limited such that no person shall be eligible to seek election to or hold the office of Village President where that person has been previously elected to the office of Village President of the Village of Broadview for two (2) consecutive full four (4) year terms?
Village of Brookfield, Issue Bonds	Shall the Village of Brookfield, Cook County, Illinois, erect a new public library building, furnish necessary equipment therefor and issue its bonds to the amount of not to exceed \$10,300,000 for the purpose of paying the costs thereof?
Village of Burr Ridge, Increase Limiting Rate	Shall the limiting rate under the Property Tax Extension Limitation Law for the Village of Burr Ridge, Cook and DuPage Counties, Illinois, be increased by an additional amount equal to 0.0499% above the limiting rate for DuPage County and 0.048% above the limiting rate for Cook County for the purpose of funding street and other infrastructure improvements within the Village for levy year 2015 and be equal to 0.1612% in DuPage County and 0.161% in Cook County of the equalized assessed value of the taxable property therein for levy year 2016? 1) The approximate amount of taxes extendable at the most recently extended limiting rates of DuPage and Cook Counties is \$1,135,241, and the approximate amount of taxes extendable if the proposition is approved is \$1,635,693. 2) For the 2016 levy year the approximate amount of the additional tax extendable against property containing a single-family residence and having a fair market value at the time of the referendum of \$100,000 is estimated to be \$16.63 for such property in DuPage County and \$12.81 for such property in Cook County. 3) If the proposition is approved, the aggregate extension for 2016 will be determined by the limiting rate set forth in the proposition, rather than the otherwise applicable limiting rate calculated under the provisions of the Property Tax Extension Limitation Law (commonly known as the Property Tax Cap Law).
City of Calumet City, Tavern Hours	Shall the City of Calumet City Allow Taverns (Bars) to Remain Open until 2:00 a.m. on Fridays (after midnight) and Saturdays (after midnight)?
City of Calumet City, Pensions	Should any Calumet City elected official be able to receive two (2) pensions by being allowed to participate in the Illinois Municipal Retirement Fund if he or she is also a member of the Illinois General Assembly Retirement System?
City of Calumet City, Term Limits	Shall the City of Calumet City, Cook County, Illinois, adopt the following term limits for the Office of Mayor to be effective for and applicable to all persons who are candidates for Mayor being elected at the Consolidated Election to be held on April 4, 2017, and subsequent elections: Mayor - No person shall be eligible to seek election to, or hold the office of mayor where that person has held the elected office of either mayor or alderman of the City of Calumet City for four (4) or more consecutive full four (4) year terms?
Town of Cicero, Consolidate Park Districts	Shall Hawthorne Park District consolidate into Clyde Park District, and become one park district?
Town of Cicero, Free Skate Night	Shall the Town of Cicero have a weekly free skate night at the Bobby Hull Ice Rink for Cicero residents?

Town of Cicero, Consolidate Library	Shall the Cicero Public Library consolidate its functions with the Town of Cicero?
Village of Crestwood, Term Limits	Shall the Village of Crestwood, Cook County, Illinois adopt the following term limits to be effective for and applicable to all persons who are candidates for those offices being elected at the Presidential General Election held on November 8, 2016 and subsequent elections, so that no person may hold the office of Village Mayor, Village Clerk, or Village Trustee for more than three consecutive four-year terms?
City of Harvey, Term Limits	Shall the City of Harvey, Cook County, Illinois adopt the following term limits for the following Offices to be effective for and applicable to all persons who are candidates for those Offices being elected at the Consolidated Election to be held on April 2, 2019 and subsequent elections, and with all prior consecutive terms of a current officeholder counted in determining term limits for that officeholder: A) Mayor - No person may hold the office of Mayor for more than four (4) consecutive four (4) year terms; B) Alderman - No person may hold the office of Alderman for more than four (4) consecutive four (4) year terms; C) City Clerk - No person may hold the office of City Clerk for more than four (4) consecutive four (4) year terms; D) City Treasurer - No person may hold the office of City Treasurer for more than four (4) consecutive four (4) year terms?
Village of Maywood, Video Gaming Liquor Licenses	Shall the Village of Maywood adopt an ordinance prohibiting the issuance of any new Class M (Video Gaming Caf?/Bistro) Liquor Licenses in the Village of Maywood?
Village of Merrionette Park, Part Time Fire Dept.	Shall the Village of Merrionette Park investigate a part time fire department and pass along the \$500,000.00 yearly cost to property owners annually in property tax bills by increasing the Village's tax rate?
Village of Merrionette Park, Full Time Fire Dept.	Shall the Village of Merrionette Park investigate a full time fire department and pass along the \$700,000.00 yearly cost to property owners annually in property tax bills by increasing the Village's tax rate?
Village of Merrionette Park, Dog Park	Shall the Village of Merrionette Park consider creating a Dog Park on land in the Village of Merrionette Park?
Village of Olympia Fields, Sales Tax	Shall the Village of Olympia Fields impose a Non-Home Rule Municipal Retailers' Occupation Tax and a Non-Home Rule Municipal Service Occupation Tax (commonly referred to as a municipal sales tax) at a rate of 1% for expenditures on municipal operations, expenditures on public infrastructure, or property tax relief in accordance with and subject to the provisions of Sections 8-11-1.3 and 8-11-1.4 of the Illinois Municipal Code (65 ILCS 5/8-11-1.3 and 65 ILCS 5/8-11-1.4)?
Village of Westchester, Increase Limiting Rate	Shall the limiting rate under the Property Tax Extension Limitation Law for the Village of Westchester, Cook County, Illinois, be increased by an additional amount equal to 0.238% above the limiting rate for the purpose of public safety, police, fire and other municipal purposes for levy year 2015 and be equal to 1.676% of the equalized assessed value of the taxable property therein for levy year 2016? 1) The approximate amount of taxes extendable at the most recently extended limiting rate is \$6,256,078, and the approximate amount of taxes extendable if the proposition is approved is \$7,291,507. 2) For the 2016 levy year, the approximate amount of the additional tax extendable against property containing a single family residence and having a fair market value at the time of the referendum of \$100,000 is estimated to be \$63.51. 3) If the proposition is approved, the

aggregate extension for 2016 will be determined by the limiting rate set forth in the proposition, rather than the otherwise applicable limiting rate calculated under the provisions of the Property Tax Extension Limitation Law (commonly known as the Property Tax Cap Law).

Village of Western Springs, Issue Bonds	Shall the Village of Western Springs, Cook County, Illinois, for the purpose of making road and street improvements within the corporate boundaries and under the jurisdiction of the Village of Western Springs, issue bonds in the amount of \$12,000,000 for the purpose of paying the costs thereof and the expenses incidental thereto?
Village of Willow Springs, Red Light Cameras	Shall the Village Board pass an ordinance allowing red-light cameras to be installed at the intersection of Archer and Willow Springs Road in the Village of Willow Springs and fines assessed for violations of stoplights?
Village of Willow Springs, Speed Cameras	Shall the Village of Willow Springs support efforts to have the Illinois General Assembly authorize the use of automated speed enforcement systems (speed cameras) in school zones on school days in the Village of Willow Springs?
Village of Willow Springs, Police Operations	Shall the Village of Willow Springs explore cost saving options by consolidating police department operations with nearby departments?
Berwyn Township, Fossil Fuel	Shall all levels of government including federal, state, county, and municipal districts cease purchasing securities in the fossil fuel industry in order to break the hold of fossil fuel corporations on markets and governments and bring about a swift transition from fossil fuels to sustainable energy?
Berwyn Township, Climate Change	Shall our Representatives and Senators in the U.S. Congress sponsor and/or support measures that will: Acknowledge the serious threat posed by climate change and reduce greenhouse gas emissions in a clear, transparent and effective way?
Oak Park Township, 2nd Amendment	Shall the Constitution of the United States be amended as follows? The second article of amendment to the Constitution of the United States is repealed. The United States Congress shall regulate the licensing and use of arms.
Orland Township, Transfer Territory	Shall the territory comprising Orland Township be transferred from Cook County, Illinois, to Will County, Illinois?
Orland Township, Climate Change	Shall our Representatives and Senators in the U.S. Congress sponsor and/or support measures that will: Acknowledge the serious threat posed by climate change and reduce greenhouse gas emissions in a clear, transparent, and effective way?
Proviso Township, Amend Constitution	Should the United States Constitution be amended to clearly state that only individual persons, and not corporations, associations, or any other organizational entities are entitled to the rights enumerated in the Constitution?

Proviso Township, Fossil Fuels	Shall all levels of government including federal, state, county, and municipal districts cease purchasing securities in the fossil fuel industry in order to break the hold of fossil fuel corporations on markets and governments and bring about a swift transition from fossil fuels to sustainable energy?
Proviso Township, Climate Change	Shall our Representatives and Senators in the U.S. Congress sponsor and/or support measures that will: Acknowledge the serious threat posed by climate change and reduce greenhouse gas emissions in a clear, transparent and effective way?
Thornton Township, Mental Health	Shall Thornton Township establish a mental health committee for the purposes of assessing the needs of Thornton Township residents by partnering with area providers to offer mental health, substance abuse, counseling, crisis intervention and psychiatric services to Thornton Township residents in need?
Thornton Township, Youth Opportunities	Shall Thornton Township seek new and expanded partnership opportunities with colleges and high schools located in Thornton Township to provide additional educational and employment opportunities for youth residents of the Township?
Thornton Township, Homeless Shelter	Shall Thornton Township establish an emergency housing shelter and programs to assist Township residents struggling with homelessness, including programs to transition from homeless, to renter, to independent living?
Wheeling Township, Abolish Road District	Shall the Road District of the Township of Wheeling be abolished with all of the rights, powers, duties, assets, property, liabilities, obligations, and responsibilities being assumed by the Township of Wheeling?
School District 15, Issue Bonds	Shall the Board of Education of Palatine Community Consolidated School District Number 15, Cook County, Illinois, build and equip two school buildings, acquire a site for one of said school buildings, improve the sites of both of said school buildings and issue bonds of said School District to the amount of \$130,000,000 for the purpose of paying the costs thereof?
School District 26, Issue Bonds	Shall the Board of Education of River Trails School District Number 26, Cook County, Illinois, build and equip an early learning education center to replace the Park View School Building, improve the site thereof and issue bonds of said School District to the amount of \$29,000,000 for the purpose of paying the costs thereof?
School District 57, Abolish Township Trustee	Shall the offices of township treasurer and trustee of schools of Township 41 North, Range 11 (Elk Grove Township) be abolished?
School District 59, Abolish Township Trustee	Shall the offices of township treasurer and trustee of schools of Township 41 North, Range 11 (Elk Grove Township) be abolished?
School District 73, Issue Bonds	Shall the Board of Education of East Prairie School District Number 73, Cook County, Illinois, build and equip a school building to replace the East Prairie School Building, improve school property and issue bonds of said School District to the amount of \$47,353,147 for the purpose of paying the costs thereof?
School District 80, Tax Extension	Shall the extension limitation under the Property Tax Extension Limitation Law for Norridge School District Number 80, Cook County, Illinois, be increased from the lesser of 5% or the percentage increase in the Consumer Price Index over the prior levy year to 73.6% for the 2016 levy year? For the 2016 levy year the approximate amount of the additional tax extendable against property containing a single family residence and having

a fair market value at the time of the referendum of \$100,000 is estimated to be \$479.

School District 102, Increase Limiting Rate

Shall the limiting rate under the Property Tax Extension Limitation Law for LaGrange School District Number 102, Cook County, Illinois, be increased by an additional amount equal to 0.42% above the limiting rate for levy year 2015 for any purpose of said School District and be equal to 4.10% of the equalized assessed value of the taxable property therein for levy year 2016? 1) The approximate amount of taxes extendable at the most recently extended limiting rate is \$27,354,876, and the approximate amount of taxes extendable if the proposition is approved is \$30,476,900. 2) For the 2016 levy year the approximate amount of the additional tax extendable against property containing a single family residence and having a fair market value at the time of the referendum of \$100,000 is estimated to be \$112.08. 3) If the proposition is approved, the aggregate extension for 2016 will be determined by the limiting rate set forth in the proposition, rather than the otherwise applicable limiting rate calculated under the provisions of the Property Tax Extension Limitation Law (commonly known as the Property Tax Cap Law).

School District 118, Issue Bonds

Shall the Board of Education of Palos Community Consolidated School District Number 118, Cook County, Illinois, build and equip an addition to the Palos West Elementary School Building for the District's special education early childhood and at-risk pre-kindergarten programs, alter, repair and equip school buildings, improve the sites thereof and issue bonds of said School District to the amount of \$6,500,000 for the purpose of paying the costs thereof?

School District 181, Issue Bonds

Shall the Board of Education of Community Consolidated School District Number 181, DuPage and Cook Counties, Illinois (located primarily in Hinsdale and Clarendon Hills, Illinois), improve the site of and build and equip a new school building and issue bonds of said School District to the amount of \$53,329,194 for the purpose of paying the costs thereof? Shall the Board of Education of Oak Park and River Forest Consolidated High School District Number 200, Cook County, Illinois, build and equip a swimming pool addition to replace the existing 88-year-old swimming pools at the Oak Park and River Forest High School Building; alter, repair and equip said School Building to improve the learning, performing arts and locker room spaces therein; improve the site thereof; build and equip a parking garage to replace the existing parking garage; and issue bonds of

said School District in an amount not to exceed \$25,000,000 for the

purpose of paying costs thereof?

High School District 200, Issue Bonds



NOVEMBER 8, 2016 PRESIDENTIAL ELECTION SUBURBAN COOK COUNTY - DAILY EARLY VOTING TOTALS BY SITE



(INO										0020112				,,			IOIALOB												
Early Voting Location	9/29	9/30	10/3	10/4	10/5	10/6	0/7	10/8 10/9	10/10	10/11 10/	10/13	10/14	10/15 10/1	16 10/17	10/18 10/1	9 10/20	10/21 10/2	2 10/23	10/24 10/25	10/26	10/27 1	10/28 10/29	10/30	10/31 11	1/1 11/2	11/3	11/4 11	1/5 11/6	11/7 Total
69 W. Washington (Pedway Room)	38	40	59	72	93	76	103	17	9 74	1 216	182 15	8 168	57	16 166	166	167 1	85 200	32 26	282 3	38 227	288	273	38 30	270	378 30	306 435	298	88 95	5,666
69 W. Washington 5th Floor	0	0	0			0	0	o	0 0		0	1 3	0	0 1	3	5	2 3	2 0	9	8 5	3	3	0 0	2	7	3 10	5	2 1	78
Alsip Village Hall	0	0	0			0	0	o	0 0	ا ا	0	0 0	o		o	0	0 0	0 0	341 2	79 229	245	230 1	73 86	234	231 24	242 308	332	250 273	3,453
Arlington Heights Village Hall	0	0	0			0	0	o	0 0	اه ار	0		o		0	0		0 0	1,049 1,00		931	955 9	39 658	974		911 1,039		1,126 919	13,569
Barrington Hills Village Hall	0	0	0			0	0	o	0 0	ا ا	0	0 0	o		o	0		0 0	226 1		154		77 84	154		134 171	255	236 199	2,402
Bellwood Village Hall	0	0	0			0	0	o	0 0	اه ار	0	0 0	o		o	0		0 0	645 5	94 440	532	489 4	.03 207	534	507 5	i10 587	661	637 466	7,212
Berwyn City Hall	0	0	0	0	0	0	0	o	0 0	ا ا	0	0 0	o	0 0	0	0	0 0	0 0	379 3	14 236	283	274 2	51 138	271	310 33	331 415	467	452 366	4,487
Bridgeview Courthouse	0	0	0	0	0	0	0	o	0 0	اه ار	27 5	6 71	o	0 68	56	52	67 61	0 0	107	85 92	86	78	73 41	107	111 1	07 124	183	116 106	1,874
Brookfield Village Hall	0	0	0	0		0	0	o	0 0	اه ار	0	0 0	o		o	0	0 0	0 0	410 3	65 336	328	364 3	49 198	380	358 43	139 506	684	650 563	5,930
Burbank (Prairie Trails Library District)	0	0	0	0	0	0	0	О	0 0	اه ار	0	0 0	o	o o	О	0	0 0	0 0	199 1	31 157	138	118 1	18 66	137	194 16	168 199	235	244 226	2,330
Calumet City Library	0	0	0	0	0	0	0	О	0 0	اه ار	0	0 0	o	o o	О	0	0 0	0 0	492 5	47 480	471	469 4	59 301	587	528 41	115 535	697	545 504	7,030
Calumet Township Community Center	0	0	0	0	0	0	0	o	0 0	اه ار	0	0 0	o	o o	o	0	0 0	0 0	361 3	32 250	282	271 1	95 66	265	315 29	291 370	394	293 227	3,912
Cicero Community Center	0	0	0	0	0	0	0	o	0 0	اه ار	0	0 0	o	o o	o	0	0 0	0 0	231 2		167	128 1	07 79	165	195 20	201 275		225 244	2,628
Cicero PSO Building	0	0	0	0	0	0	0	О	0 0	اه ار	0	0 0	О	o o	О	0	0 0	0 0	176 1	13 95	97	79	69 69	101	98 1	ı 16 126	146	163 157	1,605
Crestwood (Andrew Biela Senior Citizen Center)	0	0	0	0	0	0	0	o	0 0	اه ار	0	0 0	o	o o	О	0	0 0	0 0	254 2	57 178	191	163 1	18 91	199	176 19	98 214	261	253 250	2,803
Des Plaines Public Library	0	0	0	0	0	0	0	o	0 0	اه ار	0	0 0	o	o o	o	0	0 0	0 0	649 5	60 421	468	473 6	08 357	586	540 46	69 617	799	755 719	8,021
Elk Grove Village Hall	0	0	0	0	0	0	0	o	0 0	اه ار	0	0 0	o		o	0	0 0	0 0	406 3	61 293	332	332 2	81 139	304	343 32	328 397	463	417 356	4,752
Elmwood Park Village Hall	0	0	0	0		0	0	o	0 0	اه ار	0	0 0	o		o	0	0 0	0 0	291 2	62 177	211		35 73	240	213 21	213 228	345	330 272	3,273
Evanston Civic Center	0	0	0	0		0	0	o	0 0	اه ار	0	0 0	o		o	0	0 0	0 0	1,141 9	93 786	904	960 9	48 634	919	903 88	384 1,079	1,464	1,295 1,172	14,082
Franklin Park Village Hall	0	0	0	0		0	0	o	0 0	اه ار	0	0 0	o		o	0	0 0	0 0	167 1	20 82	114	102 1	15 58	101	117 12	120 110	193	195 210	1,804
Glenview Village Hall	0	0	0			0	0	o	0 0	اه ار	0	0 0	o		o	0	o o	0 0	623 6	52 560	640		86 409	673	591 64	i44 666	846	880 811	9,721
Hodgkins Village Hall	0	0	0	0		0	0	o	0 0	اه ار	0	0 0	o		o	0	0 0	0 0	561 5	73 476	427	,	55 204	424	384 48	485 518	595	604 473	6,669
Hoffman Estates Village Hall	0	0	0			0	0	o	0 0	اه ار	0	0 0	o		o	0	o o	0 0	495 4	10 314	335	376 4	61 189	384	381 38	385 477	636	690 624	6,157
Lansing Public Library	0	0	0			0	0	o	0 0		0	0 0	0		o	0		0 0	375 2	81 242	236	247 2	25 100		276 26	263 382	375	388 243	3,914
Lemont Township Hall	0	0	0			0	0	o	0 0		0	0 0	0		0	0	0 0	0 0	344 3		280		40 95			309 327	432	360 285	4,156
Lynwood Senior Youth Center	0	0	0			0	0	o	0 0		0	0 0	0		o	0		0 0		50 164	187	181 1	69 61	222		188 214	273	215 144	2,814
Markham Courthouse	0	0	0			0	0	o	0 0		129 11	4 122	0	0 110	116	126 1	09 126	0 0	1	66 115	158	178	97 68	209	169 20	204 224	333	204 253	3,530
Matteson Community Center	0	0	0			0	0		0 0		0	0 0	0		0	0	0 0	0 0		32 491	592	553 5	59 253	614		5 76 650	822	629 578	8,479
Maywood Courthouse (Whitcomb Building)	0	0	0			0	0	0	0 0		37 50	39	0	0 57	42	46	33 66	0 0	145 10	07 84	132	97	83 50	112	123 11	10 153	184	170 171	2,091
Melrose Park Village Hall	0	0	0			0	0	o	0 0		0	0 0	0		0	0	0 0	0 0	413 2	91 175	220	219 1	93 97	219	222 21	215 292	328	277 225	3,386
Mount Prospect Village Hall	0	0	0			0	0	o	0 0		0		0		o	0		0 0		82 334	328		20 209	360		397 482	609	622 607	6,005
Niles Village Hall	0	0	0			0	0	o	0 0	ا ا	0		o		o	0		0 0	512 4		375		21 142	398	349 40	408 403	445	465 427	5,508
Norridge Village Hall	0	0	0			0	0	o	0 0	ا ا	0	0 0	o		o	0		0 0		66 202	213		18 87	206		201 252	292	331 288	3,316
Northbrook Village Hall	0	0	0			0	0	o	0 0	ا ا	0	0 0	o		o	0		0 0	1,063 1,03		829		28 499	886		760 776	972	880 751	11,969
Oak Forest City Hall	0	0	0			0	0	o	0 0		0	0 0	0		0	0	0 0	0 0	471 4	21 310	400	368 3	118	315	318 36	360 363	495	376 319	4,947
Oak Lawn Village Hall	0	0	0			0	0	o	0 0	ا ا	0	0 0	o		o	0		0 0	683 5	91 495	525		62 316	568		592 657	743	718 747	8,274
Oak Park Village Hall	0	0	0			0	0	o	0 0		0		0		o	0		0 0	864 8		725		09 579	877		333 924		1,068 917	12,016
Olympia Fields (Brookdale Senior Living)	0	0	0			0	0	o	0 0		0		o		o	0		0 0		24 432	431	442 4		492	461 4	164 594	650	556 461	6,568
Orland Township	0	0	0			0	0	o	0 0		0	0 0	o		o	0		0 0	1,229 1,10		1,009	941 7	46 546		984 104	1,085		1,065 1,084	14,280
Palatine Village Hall	0	0	0			0	0	o	0 0		0		0		o	0		0 0	687 7	68 624	697		85 413	732		3 66 891		1,017 843	10,955
Palos Hills Community Center	0	0	0			0	0		0 0		0		0			0		0 0	462 4	02 336	308		23 152	316		392 439	539	410 401	5,053
Park Forest Village Hall	0	0	0			0	0	o	0 0		0		o		o	0		0 0		67 410	364		43 105	413		396 432	589	435 325	5,814
Park Ridge (Maine Park Leisure Center)		0	0			0	0		0 0		0		0			0		0 0	1	75 352	399		12 238	414		429 480	600	582 554	6,328
Rolling Meadows Courthouse		0	0			0	0		0 0		89 7	7 74	o	0 86	67	75	71 101	0 0	117	95 65	85	98	94 47	107		102 170		227 329	2,475
Schaumburg (Trickster Art Gallery)	0	0	0			0	0		0 0		0		0		0	0		0 0	938 8	46 640	695	743 8	57 417	741		723 820		1,140 1,047	11,405
Skokie Courthouse	0	0	0			0	0		0 0		73 10	4 99	0	0 77	88	89	95 113	0 0	166 14	46 106	103	130 1	13 69	149	123 12	127 160	201	159 266	2,756
Skokie Village Hall	0	0	0			0	0		0 0		0	0 0	0		0	0	0 0	0 0		23 756	715		79 398	775		674 785	934	862 769	10,381
Stickney-Forest View Library	0	٥	0			0	0	0	0 0	ا م			0		0	0		0 0	198 1		136		25 82	150	142 1	74 154	194	219 173	2,187
Streamwood Village Hall	0	١	0			0	0	٥	0 0	ا م			٥		٥	0			607 6	64 570	599	639 5	03 351	645	694 64	341 760	834	673 700	8,880
Thornton Township Hall	0	٥	0				0	0		ا م			٥		0	0			781 7	17 546	556		63 196	682	600 58	583 756	826	659 466	8,408
Tinley Park Village Hall			0			0	0			ا م					٥	0			550 4		345		65 237	381	414 44	148 526		577 630	6,387
Wheeling (Korean Cultural Center of Chicago)	0	٥	0			0	0						0		0					49 379	240		87 194			266 357	398	456 448	4,347
Wilmette (Centennial Ice Rink)	0	0	0							ا م									639 6		624		89 473	650	691 69	397 745	951	917 745	9,788
·	U	U	U		, u	٥	J	V	9	٧	٧	V V	ď	٥	٥	٧	٥	V V								307			
Total	38	40	59	72	93	76	103	17	9 74	216	537 56	576	57	16 565	538	560 5	62 670	34 26	25,578 23,62	21 18,945	20,133	20,900 20,2	48 10,960	21,535 20	20,956 21,34	24,659	29,968 27	7,103 24,429	0 315,875

Unofficial as of 11/6/2016

Cook County Clerk's Office

Early Voting Turnout for Presidential General Elections

Site • 2012	Total	Site ● 2016	Total
69 W. Washington 5th Floor	341	69 W. Washington (Pedway Room)	5,666
69 W. Washington Pedway	5,352	69 W. Washington 5th Floor	78
Alsip Village Hall	3,230	Alsip Village Hall	3,453
Arlington Heights Village Hall	12,876	Arlington Heights Village Hall	13,569
Barrington Township Hall	2,361	Barrington Hills Village Hall	2,402
Bellwood Village Hall	5,100	Bellwood Village Hall	7,212
Berwyn City Hall	2,861	Berwyn City Hall	4,487
Bridgeview Courthouse	1,366	Bridgeview Courthouse	1,874
Calumet Township Community Center	6,891	Brookfield Village Hall	5,930
Centennial Park (Wilmette)	4,124	Burbank (Prairie Trails Library District)	2,330
Chicago Heights City Hall	5,378	Calumet City Library	7,030
Cicero PSO Building	1,349	Calumet Township Community Center	3,912
Cicero Town Hall	874	Cicero Community Center	2,628
Des Plaines City Hall	7,448	Cicero PSO Building	1,605
Dolton Public Library	5,590	Crestwood (Andrew Biela Senior Citizen Center)	2,803
Elk Grove Village hall	3,836	Des Plaines Public Library	8,021
Elmwood Park Village Hall	2,461	Elk Grove Village Hall	4,752
Evanston Civic Center	9,415	Elmwood Park Village Hall	3,273
Faith Family Future Center	9,751	Evanston Civic Center	14,082
Glenview Village Hall	6,525	Franklin Park Village Hall	1,804
Hodgkins Village Hall	6,616	Glenview Village Hall	9,721
Hoffman Estates Village Hall	4,482	Hodgkins Village Hall	6,669
Lemont Library District	3,489	Hoffman Estates Village Hall	6,157
Markham Courthouse	3,727	Lansing Public Library	3,914
Matteson Village Hall	10,499	Lemont Township Hall	4,156
Melrose Park Village Hall	3,717	Lynwood Senior Youth Center	2,814
Niles Village Hall	3,478	Markham Courthouse	3,530
Norridge Village Hall	1,920	Matteson Community Center	8,479
Northbrook Village Hall	8,111	Maywood Courthouse (Whitcomb Building)	2,091
Oak Forest City Hall	5,280	Melrose Park Village Hall	3,386
Oak Lawn Village Hall	6,681	Mount Prospect Village Hall	6,005
Oak Park Village Hall	8,767	Niles Village Hall	5,508
Orland Park Village Hall	13,312	Norridge Village Hall	3,316
Palatine Village Hall	7,904	Northbrook Village Hall	11,969
Palos Heights Village Hall	5,221	Oak Forest City Hall	4,947
Park Forest Village Hall	4,843	Oak Lawn Village Hall	8,274
Park Ridge City Hall	5,374	Oak Park Village Hall	12,016
Rolling Meadows Courthouse	1,270	Olympia Fields (Brookdale Senior Living)	6,568
Schaumburg Public Library	9,199	Orland Township	14,280
Skokie Courthouse	1,855	Palatine Village Hall	10,955
Skokie Village Hall	6,759	Palos Hills Community Center	5,053
Stickney-Forest View Library	1,733	Park Forest Village Hall	5,814
Streamwood Village Hall	5,244	Park Ridge (Maine Park Leisure Center)	6,328
Whitcomb Building - Maywood	2,085	Rolling Meadows Courthouse	2,475
		Schaumburg (Trickster Art Gallery)	11,405
		Skokie Courthouse	2,756
		Skokie Village Hall	10,381
		Stickney-Forest View Library	2,187
		Streamwood Village Hall	8,880
		Thornton Township Hall	8,408
		Tinley Park Village Hall	6,387
		Wheeling (Korean Cultural Center of Chicago)	4,347
		Wilmette (Centennial Ice Rink)	9,788
		·	
Total	228,695	Total	315,875

SUBURBAN COOK COUNTY DISTRICTS THAT OVERLAP WITH CHICAGO, OTHER COUNTIES

	Suburban Cook	Chicago	
District	# of Precincts	# of Precincts	Other Counties
Metropolitan Water Reclamation District	1531	all	
1st Congressional District	158	404	Will
2nd Congressional District	257	171	Will, Kankakee
3rd Congressional District	252	203	DuPage, Will
4th Congressional District	97	348	
5th Congressional District	79	437	DuPage
6th Congressional District	67		DuPage, Kane, Lake, McHenry
7th Congressional District	118	479	
8th Congressional District	191		DuPage, Kane
9th Congressional District	314	201	
10th Congressional District	102		Lake
11th Congressional District	4		DuPage, Kane, Will, Kendall
1st Representative District	1	71	
3rd Representative District	2	82	
7th Representative District	85		
8th Representative District	35	51	
14th Representative District	2	78	
15th Representative District	42	51	
16th Representative District	32	44	
17th Representative District	78		
18th Representative District	80		
19th Representative District	8	78	
20th Representative District	43	41	
21st Representative District	26	40	
22nd Representative District	2	89	
23rd Representative District	58	2	
24th Representative District	44	17	
27th Representative District	37	78	
28th Representative District	56	50	
29th Representative District	60	14	Will
30th Representative District	79		
31st Representative District	39	73	
32nd Representative District	20	78	
33rd Representative District	35	68	
34th Representative District	23	60	Will, Kankakee
35th Representative District	50	56	

SUBURBAN COOK COUNTY DISTRICTS THAT OVERLAP WITH CHICAGO, OTHER COUNTIES

	Suburban Cook	Chicago	
District	# of Precincts	# of Precincts	Other Counties
36th Representative District	72	23	
37th Representative District	20		Will
38th Representative District	72		Will
43rd Representative District	12		Kane
44th Representative District	55		
45th Representative District	5		DuPage
47th Representative District	6		DuPage
49th Representative District	3		DuPage, Kane
51st Representative District	1		Lake
52nd Representative District	12		Kane, Lake, McHenry
53rd Representative District	75		
54th Representative District	76		
55th Representative District	67	3	
56th Representative District	56		DuPage
57th Representative District	61		Lake
58th Representative District	6		Lake
59th Representative District	7		Lake
77th Representative District	32		DuPage
78th Representative District	51	28	
80th Representative District	46		Will
82nd Representative District	35		DuPage, Will
Cook County Judicial Circuit 1st Subcircuit	45	226	
Cook County Judicial Circuit 2nd Subcircuit	131	137	
Cook County Judicial Circuit 4th Subcircuit	241		
Cook County Judicial Circuit 7th Subcircuit	54	204	
Cook County Judicial Circuit 9th Subcircuit	149	94	
Cook County Judicial Circuit 10th Subcircuit	61	224	
Cook County Judicial Circuit 11th Subcircuit	118	132	
Cook County Judicial Circuit 12th Subcircuit	241		
Cook County Judicial Circuit 13th Subcircuit	225		
Cook County Judicial Circuit 14th Subcircuit	37	148	
Board of Review 1st District	1084	62	
Board of Review 2nd District	153	1074	
1st Senate District	1	136	
2nd Senate District	2	175	

SUBURBAN COOK COUNTY DISTRICTS THAT OVERLAP WITH CHICAGO, OTHER COUNTIES

District	Suburban Cook	Chicago	Other Counties
District	# of Precincts	# of Precincts	Other counties
4th Senate District	117	51	
7th Senate District	2	162	
8th Senate District	71	94	
10th Senate District	51	115	
11th Senate District	28	128	
14th Senate District	89	121	
16th Senate District	56	139	
17th Senate District	53	123	Will, Kankakee
19th Senate District	92		Will
22nd Senate District	65		Kane
23rd Senate District	5		DuPage
25th Senate District	3		DuPage, Kane, Kendall
26th Senate District	12		Kane, Lake, McHenry
28th Senate District	123	3	DuPage
29th Senate District	67		Lake
40th Senate District	46		Will, Kankakee, Grundy
41st Senate District	35		DuPage, Will
Village of Barrington	6		Lake
Village of Burr Ridge	6		DuPage
Community Consolidated School District 181	4		DuPage



2016 Presidential Election Frequently Asked Questions

Q: What hours are polls open on Election Day?

A: Suburban Cook County polling places are open from 6 a.m. to 7 p.m. on Tuesday, November 8.

Q: Do I have to go to a specific polling place on Election Day?

A: Yes. Both registered and unregistered residents can find out where their polling place is, as well as view a sample ballot, on the <u>Your Voter Information</u> page on the Clerk's website. You can also see the same information via any smartphone or tablet device, on the Clerk's mobile voter information page, at m.cookcountyclerk.com.

Q: Can I still register and vote on Election Day if I am not registered to vote, and can I do so at my local polling place?

A: Yes. Election Day Registration allows unregistered voters to register and vote on Election Day in every suburban polling place. On Election Day, voters must go to their home precinct in order to participate in Election Day Registration. Residents are encouraged to visit the Clerk's Voter Information page at www.cookcountyclerk.com/VoterInfo to find their home precinct, sample ballot and referenda (if applicable). Any voter who needs to register for the first time or file an address/name change must present two forms of ID — neither needs to be a photo ID, but one must include the voter's current address.

Q: Do I have to choose a political party's ballot in order to vote?

A: No. In general elections, voters do not choose a specific political party ballot.

Q: Who do I call if there's a problem at my polling place with registration, equipment, electioneering, etc.?

A: To report voter fraud or irregularities, call our legal department, at 312.603.0236.

Q. What are the ways to vote in the precincts?

A. Every voter has a choice between a paper or touch screen ballot.

Q. What if the wrong candidates or offices are on my ballot?

A. Alert an election judge. Do not make any selections or cast your ballot until the election judge has addressed the issue. Once you cast the ballot, the vote is cast and your ballot cannot be retrieved.

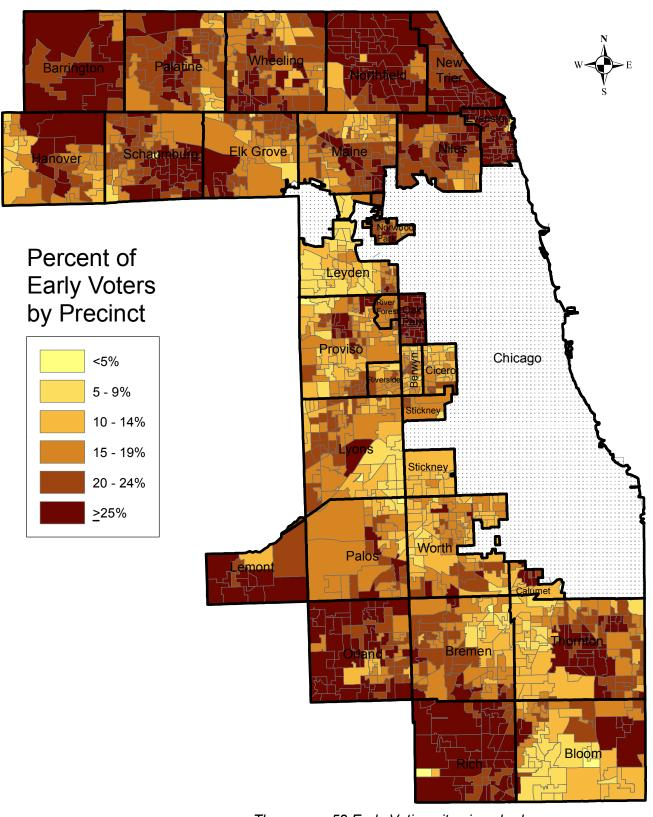
Q. What if I make a mistake while voting, such as selecting a candidate that I don't want to vote for?

A. If you notice a mistake on your touch screen, just go back to that selection and touch that choice again, then make the choice you want to make. If you are having trouble with the touch screen, alert an election judge. If you make a mistake on a paper ballot, you must ask the election judge for a new paper ballot. Once you have cast the ballot, either paper or touch screen, the vote is cast and cannot be changed.

Q. I received a mail ballot at home but did not mail it in. Can I vote at a polling place instead? A. As long as you did not mail in the ballot, you can vote in person at your local precinct on Election Day. If possible, please bring your mail ballot to your polling place to give to the Election Judge. If you vote at the polls on Election Day and your mail ballot is received later by the Clerk's office, it will be destroyed, and only the first vote will be counted. Additionally, remember that it is a felony not just to vote twice in the same election, but to even attempt to vote more than once in the same election.

Early Voting Turnout by Voters' Home Precincts Suburban Cook County

November 8, 2016 Presidential General Election





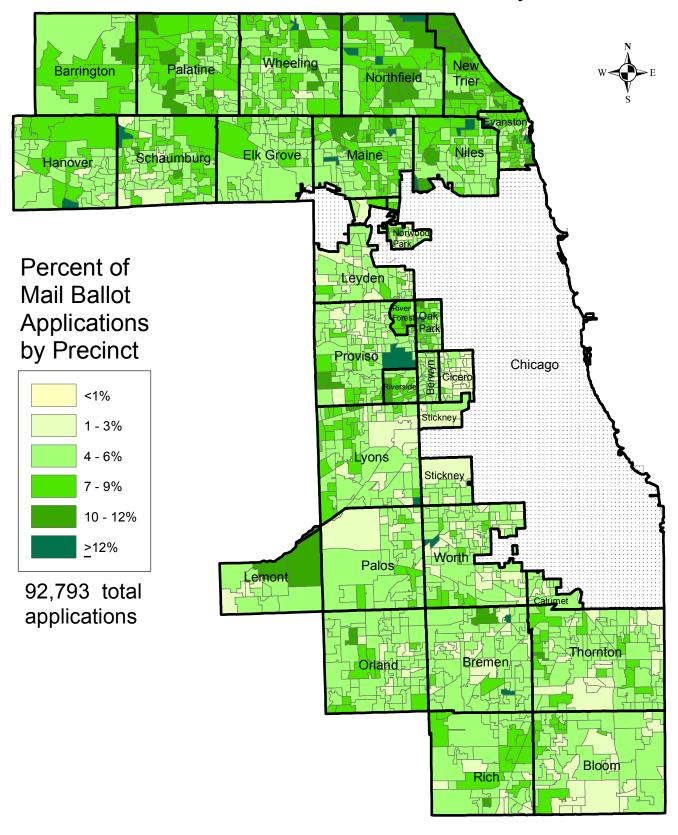


There were 52 Early Voting sites in suburban Cook County between October 24 - November 7.

The data shown in this map is as of 3pm on November 6, 2016. Early Voting continues on November 7, 2016.

Mail Ballot Applications by Voters' Home Precincts Suburban Cook County

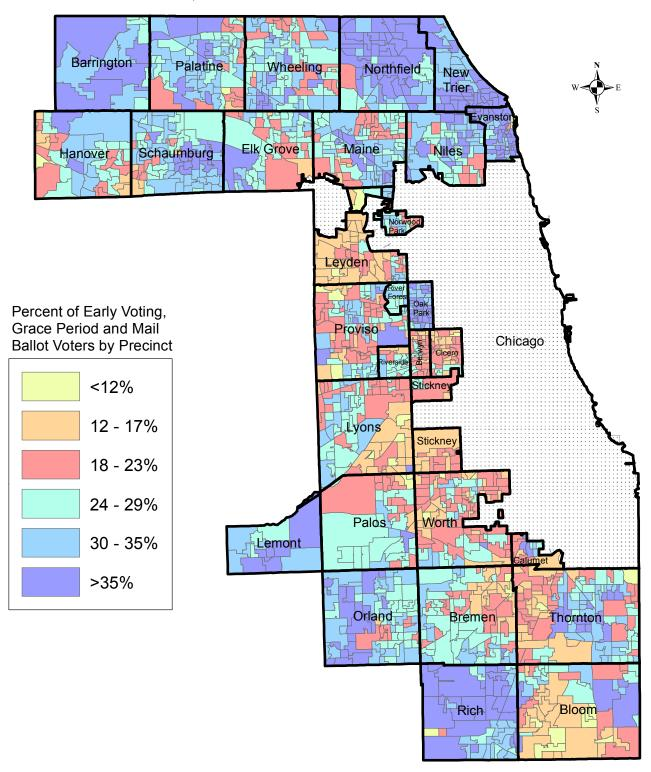
November 8, 2016 Presidential Primary Election







Total Pre-Election Ballots Cast Suburban Cook County November 8, 2016 Presidential General Election





Map includes Early, Grace Period and Mail Ballot voting as of 3pm on November 6, 2016.

Early and Grace Period Voting continue on November 7, 2016.

General Election November 8, 2016 Unofficial Summary Report Cook County

Registration & Turnout

Total Registration and Turnout	Registration 1,512,190	Turnout 0	0.00%
Contests			
Proposed Amendment to the Illinois Constitution	0 of 1599 precincts counted		0.00%
YES		0	0.00%
NO		0	0.00%
	Total	0	
President & Vice President, U.S.	0 of 1599 precincts counted		0.00%
REP - Donald J. Trump & Michael R. Pence	•	0	0.00%
DEM - Hillary R. Clinton & Timothy M. Kaine		0	0.00%
LIB - Gary Johnson & Bill Weld		0	0.00%
GRN - Jill Stein & Ajamu Baraka		0	0.00%
Write-In		0	0.00%
	Total	0	
Senator, U.S.	0 of 1599 precincts counted		0.00%
REP - Mark Steven Kirk	•	0	0.00%
DEM - Tammy Duckworth		0	0.00%
LIB - Kenton McMillen		0	0.00%
GRN - Scott Summers		0	0.00%
Write-In		0	0.00%
	Total	0	
Comptroller, State of Illinois	0 of 1599 precincts counted		0.00%
REP - Leslie Geissler Munger		0	0.00%
DEM - Susana Mendoza		0	0.00%
LIB - Claire Ball		0	0.00%
GRN - Tim Curtin		0	0.00%
	Total	0	
U.S. Representative, 1st District	0 of 158 precincts counted		0.00%
REP - August (O'Neill) Deuser		0	0.00%
DEM - Bobby L. Rush		0	0.00%
	Total	0	
U.S. Representative, 2nd District	0 of 257 precincts counted		0.00%
REP - John F Morrow		0	0.00%
DEM - Robin Kelly		0	0.00%
	Total	0	

U.S. Representative, 3rd District	0 of 252 precincts counted		0.00%	
DEM - Daniel William Lipinski		0	0.00%	
Write-In		0	0.00%	
	Total	0		
U.S. Representative, 4th District	0 of 97 precincts counted		0.00%	
DEM - Luis V. Gutierrez		0	0.00%	
	Total	0		
U.S. Representative, 5th District	0 of 79 precincts counted		0.00%	
REP - Vince Kolber		0	0.00%	
DEM - Mike Quigley		0	0.00%	
GRN - Rob Sherman		0	0.00%	
Write-In		0	0.00%	
	Total	0		
U.S. Representative, 6th District	0 of 67 precincts counted		0.00%	
REP - Peter J. Roskam		0	0.00%	
DEM - Amanda Howland		0	0.00%	
	Total	0		
U.S. Representative, 7th District	0 of 118 precincts counted		0.00%	
REP - Jeffrey A. Leef		0	0.00%	
DEM - Danny K. Davis		0	0.00%	
Write-In		0	0.00%	
	Total	0		
U.S. Representative, 8th District	0 of 191 precincts counted		0.00%	
REP - Peter "Pete" DiCianni		0	0.00%	
DEM - Raja Krishnamoorthi		0	0.00%	
	Total	0		
U.S. Representative, 9th District	0 of 314 precincts counted		0.00%	
REP - Joan McCarthy Lasonde		0	0.00%	
DEM - Janice D. Schakowsky		0	0.00%	
Write-In		0	0.00%	
	Total	0		
U.S. Representative, 10th District	0 of 102 precincts counted		0.00%	
REP - Robert Dold		0	0.00%	
DEM - Brad Schneider		0	0.00%	
Write-In		0	0.00%	
	Total	0		
U.S. Representative, 11th District	0 of 4 precincts counted		0.00%	
REP - Tonia Khouri		0	0.00%	
DEM - Bill Foster		0	0.00%	
	Total	0		
State Senator, 1st District 4yr	0 of 1 precincts counted		0.00%	
DEM - Antonio "Tony" Munoz		0	0.00%	
Printed: Friday, November 04, 2016 2:25 PM	Data Refreshed: 11/4/2016 2:27 PM			Page 2 of 22

General Election				November 0, 2010
	Total	0		
State Senator, 2nd District 2yr	0 of 2 precincts counted		0.00%	
DEM - Omar Aquino		0	0.00%	
	Total	0		
State Senator, 4th District 4yr	0 of 117 precincts counted		0.00%	
DEM - Kimberly A. Lightford		0	0.00%	
	Total	0		
State Senator, 7th District 4yr	0 of 2 precincts counted		0.00%	
DEM - Heather A. Steans		0	0.00%	
	Total	0		
State Senator, 8th District 2yr	0 of 71 precincts counted		0.00%	
DEM - Ira I. Silverstein		0	0.00%	
	Total	0		
State Senator, 10th District 4yr	0 of 51 precincts counted		0.00%	
DEM - John G. Mulroe		0	0.00%	
Write-In		0	0.00%	
	Total	0		
State Senator, 11th District 2yr	0 of 28 precincts counted		0.00%	
DEM - Martin A. Sandoval		0	0.00%	
	Total	0		
State Senator, 14th District 2yr	0 of 89 precincts counted		0.00%	
DEM - Emil Jones III		0	0.00%	
	Total	0		
State Senator, 16th District 4yr	0 of 56 precincts counted		0.00%	
DEM - Jacqueline "Jacqui" Collins		0	0.00%	
	Total	0		
State Senator, 17th District 2yr	0 of 53 precincts counted		0.00%	
DEM - Donne E. Trotter		0	0.00%	
	Total	0		
State Senator, 19th District 4yr	0 of 92 precincts counted		0.00%	
DEM - Michael E. Hastings		0	0.00%	
	Total	0		
State Senator, 22nd District 4yr	0 of 65 precincts counted		0.00%	
REP - Tracy Smodilla		0	0.00%	
DEM - Cristina Castro	Total	0	0.00%	
	Total	0		
State Senator, 23rd District 2yr	0 of 5 precincts counted		0.00%	
REP - Seth Lewis		0	0.00%	

DEM - Thomas E. Cullerton		0	0.00%	
	Total	0		
State Senator, 25th District 4yr	0 of 3 precincts counted		0.00%	
REP - Jim Oberweis	, , , , , , , , , , , , , , , , , , , ,	0	0.00%	
DEM - Corinne M. Pierog		0	0.00%	
	Total	0		
State Senator, 26th District 2yr	0 of 12 precincts counted		0.00%	
REP - Dan McConchie		0	0.00%	
DEM - Kelly Mazeski		0	0.00%	
	Total	0		
State Senator, 28th District 4yr	0 of 123 precincts counted		0.00%	
REP - Mel Thillens		0	0.00%	
DEM - Laura Murphy		0	0.00%	
, ,	Total	0		
State Senator, 29th District 2yr	0 of 67 precincts counted		0.00%	
REP - Benjamin Salzberg	o or or products counted	0	0.00%	
DEM - Julie A. Morrison		0	0.00%	
DEM Galle 7. Morrison	Total	0	0.0070	
		•		
State Senator, 40th District 4yr	0 of 46 precincts counted		0.00%	
DEM - Toi W. Hutchinson		0	0.00%	
	Total	0		
State Senator, 41st District 2yr	0 of 35 precincts counted		0.00%	
REP - Christine Radogno	·	0	0.00%	
Ü	Total	0		
State Representative, 1st District	0 of 1 precincts counted		0.00%	
	o or it precincts counted	0		
DEM - Daniel J. Burke	Total	0 0	0.00%	
	Total	U		
State Representative, 3rd District	0 of 2 precincts counted		0.00%	
DEM - Luis Arroyo		0	0.00%	
	Total	0		
State Representative, 7th District	0 of 85 precincts counted		0.00%	
DEM - Emanuel "Chris" Welch		0	0.00%	
	Total	0		
State Representative, 8th District	0 of 35 precincts counted		0.00%	
DEM - La Shawn K. Ford	o or oo producte ocurred	0	0.00%	
DEWI- La Shawii N. 1 Olu	Total	0	0.00 /0	
	. 5141	•		
State Representative, 14th District	0 of 2 precincts counted		0.00%	
DEM - Kelly M. Cassidy		0	0.00%	

IND - Arthur Noah Siegel		0	0.00%	
	Total	0		
State Representative, 15th District	0 of 42 precincts counted		0.00%	
REP - Jonathan Edelman	·	0	0.00%	
DEM - John C. D'Amico		0	0.00%	
	Total	0		
State Representative, 16th District	0 of 32 precincts counted		0.00%	
DEM - Lou Lang		0	0.00%	
	Total	0		
State Representative, 17th District	0 of 78 precincts counted		0.00%	
DEM - Laura Fine		0	0.00%	
	Total	0		
State Representative, 18th District	0 of 80 precincts counted		0.00%	
REP - Jessica Tucker		0	0.00%	
DEM - Robyn Gabel		0	0.00%	
	Total	0		
State Representative, 19th District	0 of 8 precincts counted		0.00%	
DEM - Robert Martwick		0	0.00%	
	Total	0		
State Representative, 20th District	0 of 43 precincts counted		0.00%	
REP - Michael P. McAuliffe		0	0.00%	
DEM - Merry Marwig		0	0.00%	
	Total	0		
State Representative, 21st District	0 of 26 precincts counted		0.00%	
DEM - Silvana Tabares		0	0.00%	
	Total	0		
State Representative, 22nd District	0 of 2 precincts counted		0.00%	
DEM - Michael J. Madigan		0	0.00%	
	Total	0		
State Representative, 23rd District	0 of 58 precincts counted		0.00%	
DEM - Michael J. Zalewski		0	0.00%	
	Total	0		
State Representative, 24th District	0 of 44 precincts counted		0.00%	
REP - Andy Kirchoff		0	0.00%	
DEM - Elizabeth "Lisa" Hernandez		0	0.00%	
	Total	0		
State Representative, 27th District	0 of 37 precincts counted		0.00%	
DEM - Monique D. Davis		0	0.00%	
·		U	0.0070	

State Representative, 28th District	0 of 56 precincts counted		0.00%	
DEM - Robert "Bob" Rita		0	0.00%	
	Total	0		
State Representative, 29th District	0 of 60 precincts counted		0.00%	
DEM - Thaddeus Jones		0	0.00%	
	Total	0		
State Representative, 30th District	0 of 79 precincts counted		0.00%	
DEM - William "Will" Davis		0	0.00%	
	Total	0		
State Representative, 31st District	0 of 39 precincts counted		0.00%	
DEM - Mary E. Flowers		0	0.00%	
	Total	0		
State Representative, 32nd District	0 of 20 precincts counted		0.00%	
DEM - André Thapedi		0	0.00%	
	Total	0		
State Representative, 33rd District	0 of 35 precincts counted		0.00%	
DEM - Marcus C. Evans, Jr.		0	0.00%	
	Total	0		
State Representative, 34th District	0 of 23 precincts counted		0.00%	
DEM - Elgie R. Sims, Jr.		0	0.00%	
	Total	0		
State Representative, 35th District	0 of 50 precincts counted		0.00%	
REP - Victor Horne		0	0.00%	
DEM - Frances Ann Hurley		0	0.00%	
	Total	0		
State Representative, 36th District	0 of 72 precincts counted		0.00%	
DEM - Kelly M. Burke		0	0.00%	
	Total	0		
State Representative, 37th District	0 of 20 precincts counted		0.00%	
REP - Margo McDermed		0	0.00%	
	Total	0		
State Representative, 38th District	0 of 72 precincts counted		0.00%	
DEM - Al Riley		0	0.00%	
	Total	0		
State Representative, 43rd District	0 of 12 precincts counted		0.00%	
DEM - Anna Moeller		0	0.00%	
Write-In		0	0.00%	
	Total	0		

State Representative, 44th District	0 of 55 precincts counted		0.00%	
REP - Katy Dolan Baumer		0	0.00%	
DEM - Fred Crespo		0	0.00%	
	Total	0		
State Representative, 45th District	0 of 5 precincts counted		0.00%	
REP - Christine Jennifer Winger		0	0.00%	
DEM - Cynthia Borbas		0	0.00%	
	Total	0		
State Representative, 47th District	0 of 6 precincts counted		0.00%	
REP - Patricia R. "Patti" Bellock		0	0.00%	
	Total	0		
State Representative, 49th District	0 of 3 precincts counted		0.00%	
REP - Mike Fortner		0	0.00%	
	Total	0		
State Representative, 51st District	0 of 1 precincts counted		0.00%	
REP - Nick Sauer		0	0.00%	
	Total	0		
State Representative, 52nd District	0 of 12 precincts counted		0.00%	
REP - David McSweeney		0	0.00%	
Write-In		0	0.00%	
	Total	0		
State Representative, 53rd District	0 of 75 precincts counted		0.00%	
REP - David Harris		0	0.00%	
	Total	0		
State Representative, 54th District	0 of 76 precincts counted		0.00%	
REP - Tom Morrison		0	0.00%	
	Total	0		
State Representative, 55th District	0 of 67 precincts counted		0.00%	
REP - Dan Gott		0	0.00%	
DEM - Martin J. Moylan		0	0.00%	
	Total	0		
State Representative, 56th District	0 of 56 precincts counted		0.00%	
REP - Jillian Rose Bernas		0	0.00%	
DEM - Michelle Mussman		0	0.00%	
	Total	0		
State Representative, 57th District	0 of 61 precincts counted		0.00%	
DEM - Elaine Nekritz		0	0.00%	
	Total	0		
State Representative, 58th District	0 of 6 precincts counted		0.00%	
REP - Martin (Marty) Blumenthal		0	0.00%	
Printed: Friday, November 04, 2016 2:25 PM	Data Refreshed: 11/4/2016 2:27 PM			Page 7 of 22

DEM - Scott Drury		0	0.00%	
	Total	0		
State Representative, 59th District	0 of 7 precincts counted		0.00%	
REP - Dawn Abernathy		0	0.00%	
DEM - Carol Sente		0	0.00%	
	Total	0		
State Representative, 77th District	0 of 32 precincts counted		0.00%	
REP - Anthony Airdo		0	0.00%	
DEM - Kathleen Willis		0	0.00%	
	Total	0		
State Representative, 78th District	0 of 51 precincts counted		0.00%	
DEM - Camille Lilly		0	0.00%	
	Total	0		
State Representative, 80th District	0 of 46 precincts counted		0.00%	
DEM - Anthony DeLuca		0	0.00%	
	Total	0		
State Representative, 82nd District	0 of 35 precincts counted		0.00%	
REP - Jim Durkin		0	0.00%	
	Total	0		
Commissioner, Water Reclamation Dist	0 of 1531 precincts counted		0.00%	
(Vote For 3)				
DEM - Barbara McGowan		0	0.00%	
DEM - Mariyana T. Spyropoulos		0	0.00%	
DEM - Josina Morita		0	0.00%	
GRN - Karen Roothaan		0	0.00%	
GRN - George Milkowski		0	0.00%	
GRN - Michael Smith	Tatal	0	0.00%	
	Total	0		
Commissioner, Water Reclamation Dist 2yr	0 of 1531 precincts counted		0.00%	
REP - Herb Schumann		0	0.00%	
DEM - Martin J. Durkan		0	0.00%	
GRN - Christopher Anthony		0	0.00%	
	Total	0		
State's Attorney, Cook County	0 of 1599 precincts counted		0.00%	
REP - Christopher E.K. Pfannkuche		0	0.00%	
DEM - Kim Foxx		0	0.00%	
	Total	0		
Clerk of the Circuit Court, Cook County	0 of 1599 precincts counted		0.00%	
REP - Diane S. Shapiro		0	0.00%	
DEM - Dorothy A. Brown		0	0.00%	
	Total	0		

Recorder of Deeds, Cook County	0 of 1599 precincts counted		0.00%	
DEM - Karen A. Yarbrough		0	0.00%	
Write-In		0	0.00%	
	Total	0		
Board of Review, 1st District	0 of 1084 precincts counted		0.00%	
REP - Dan Patlak		0	0.00%	
DEM - Marty Stack		0	0.00%	
	Total	0		
Board of Review, 2nd District	0 of 153 precincts counted		0.00%	
DEM - Michael Cabonargi		0	0.00%	
	Total	0		
Appellate Court Judge (Vac. of Epstein)	0 of 1599 precincts counted		0.00%	
DEM - Eileen O'Neill Burke	·	0	0.00%	
	Total	0		
Appellate Court Judge (Vac. of Quinn)	0 of 1599 precincts counted		0.00%	
DEM - Bertina E. Lampkin		0	0.00%	
Delin Deland L. Lampani	Total	0		
Circuit Court Judge (Vac. of Biebel, Jr.)	0 of 1599 precincts counted		0.00%	
DEM - John Fitzgerald Lyke, Jr.	o or rose presincte essentes	0	0.00%	
DEIW - John Fritzgerald Lyke, Jr.	Total	0	0.0070	
Circuit Court Judge (Vac. of Elrod)	0 of 1599 precincts counted		0.00%	
DEM - Rossana Patricia Fernandez	o or 1999 predicts counted	0	0.00%	
	Total	0	0.0070	
Circuit Count ludge (Vec. of House)	0 - 6 4 5 0 0 - 7 - 2 - 7 - 7 - 7 - 7 - 7 - 7 - 7 - 7		0.000/	
Circuit Court Judge (Vac. of Hogan)	0 of 1599 precincts counted	0	0.00%	
DEM - Alison C. Conlon	Total	0 0	0.00%	
	Total	Ū		
Circuit Court Judge (Vac. of Howlett, Jr.)	0 of 1599 precincts counted		0.00%	
DEM - Aleksandra "Alex" Gillespie		0	0.00%	
	Total	0		
Circuit Court Judge (Vac. of Johnson)	0 of 1599 precincts counted		0.00%	
DEM - Carolyn J. Gallagher		0	0.00%	
	Total	0		
Circuit Court Judge (Vac. of Karnezis)	0 of 1599 precincts counted		0.00%	
DEM - Mary Kathleen McHugh		0	0.00%	
	Total	0		
Circuit Court Judge (Vac. of Love)	0 of 1599 precincts counted		0.00%	
DEM - Brendan A. O'Brien		0	0.00%	
	Total	0		

General Election				November 6, 2016
Circuit Court Judge (Vac. of O'Brien)	0 of 1599 precincts counted		0.00%	
DEM - Maureen O'Donoghue Hannon		0	0.00%	
	Total	0		
Circuit Court Judge (Vac. of Palmer)	0 of 1599 precincts counted		0.00%	
DEM - Susana L. Ortiz		0	0.00%	
	Total	0		
Circuit Court Judge (Vac. of Ruscitti Grussel)	0 of 1599 precincts counted		0.00%	
DEM - Daniel Patrick Duffy		0	0.00%	
	Total	0		
Circuit Court Judge (Vac. of Walsh)	0 of 1599 precincts counted		0.00%	
DEM - Patrick Joseph Powers	·	0	0.00%	
,	Total	0		
Judge, 1st Subcircuit (Vac. of Brim)	0 of 45 precincts counted		0.00%	
DEM - Jesse Outlaw	·	0	0.00%	
	Total	0		
Judge, 1st Subcircuit (Vac. of Hopkins)	0 of 45 precincts counted		0.00%	
DEM - Rhonda Crawford	·	0	0.00%	
Write-In		0	0.00%	
	Total	0		
Judge, 2nd Subcircuit (Vac. of Savage)	0 of 131 precincts counted		0.00%	
DEM - D. Renee Jackson		0	0.00%	
	Total	0		
Judge, 4th Subcircuit (Vac. of Kunkle)	0 of 241 precincts counted		0.00%	
DEM - Edward J. King		0	0.00%	
	Total	0		
Judge, 7th Subcircuit (Vac. of Burrell)	0 of 54 precincts counted		0.00%	
DEM - Marianne Jackson		0	0.00%	
	Total	0		
Judge, 7th Subcircuit (Vac. of Rivkin-Carothers)	0 of 54 precincts counted		0.00%	
DEM - Patricia 'Pat' S. Spratt		0	0.00%	
	Total	0		
Judge, 9th Subcircuit (Vac. of Berman)	0 of 149 precincts counted		0.00%	
DEM - Jerry Esrig		0	0.00%	
	Total	0		
Judge, 10th Subcircuit (Vac. of Howard)	0 of 61 precincts counted		0.00%	
DEM - Eve Marie Reilly		0	0.00%	
	Total	0		
Judge, 11th Subcircuit (Vac. of Kelly)	0 of 118 precincts counted		0.00%	
DEM - Catherine Ann Schneider		0	0.00%	
Printed: Friday, November 04, 2016 2:25 PM	Data Refreshed: 11/4/2016 2:27 PM			Page 10 of 22

	Total	0		
Judge, 11th Subcircuit (Vac. of Zwick)	0 of 118 precincts counted		0.00%	
DEM - William B. Sullivan		0	0.00%	
	Total	0		
Judge, 12th Subcircuit (Vac. of Kazmierski, Jr.)	0 of 241 precincts counted		0.00%	
REP - Thomas William Flannigan		0	0.00%	
DEM - Marguerite Anne Quinn		0	0.00%	
	Total	0		
Judge, 12th Subcircuit (Vac. of Mathein)	0 of 241 precincts counted		0.00%	
REP - James Leonard Allegretti		0	0.00%	
DEM - Janet Cronin Mahoney		0	0.00%	
	Total	0		
Judge, 12th Subcircuit (Vac. of Tristano)	0 of 241 precincts counted		0.00%	
REP - David Studenroth		0	0.00%	
DEM - Carrie Hamilton		0	0.00%	
	Total	0		
Judge, 12th Subcircuit (Additional Judgeship A)	0 of 241 precincts counted		0.00%	
REP - Steven A. Kozicki		0	0.00%	
DEM - James Edward Hanlon, Jr.		0	0.00%	
	Total	0		
Judge, 13th Subcircuit (Vac. of Fecarotta, Jr.)	0 of 225 precincts counted		0.00%	
REP - Kevin Michael O'Donnell		0	0.00%	
DEM - Ketki "Kay" Steffen		0	0.00%	
	Total	0		
Judge, 14th Subcircuit (Vac. of Ruble Murphy)	0 of 37 precincts counted		0.00%	
DEM - Matthew Link		0	0.00%	
	Total	0		
Trustee, La Grange Highlands Sanitary District (Vote For 2)	0 of 11 precincts counted		0.00%	
Francis A. Jakubka		0	0.00%	
Philip C. Sirotzke		0	0.00%	
	Total	0		
Trustee, South Lyons Township Sanitary District	0 of 8 precincts counted		0.00%	
Tom Clancy		0	0.00%	
	Total	0		
Trustee, South Palos Township Sanitary District	0 of 4 precincts counted		0.00%	
John T. Walsh		0	0.00%	
	Total	0		
Joy Virginia Cunningham	0 of 1599 precincts counted		0.00%	
Yes		0	0.00%	
Printed: Friday, November 04, 2016 2:25 PM	Data Refreshed: 11/4/2016 2:27 PM			Page 11 of 22

No					
Sophia H. Hall	No		0	0.00%	
Yes		Total	0		
Yes No	Sophia H. Hall	0 of 1599 precincts counted		0.00%	
Irwin J. Solganick			0	0.00%	
Invini J. Solganick	No		0	0.00%	
Yes No		Total	0		
No	Irwin J. Solganick	0 of 1599 precincts counted		0.00%	
	Yes		0	0.00%	
Alexander Patrick White	No		0	0.00%	
Yes		Total	0		
No Total 0 0 0 0 0 0 0 0 0	Alexander Patrick White	0 of 1599 precincts counted		0.00%	
Total	Yes		0	0.00%	
Vincent Michael Gaughan 0 of 1599 precincts counted 0 0.00% Yes 0 0.00% No Total 0 Robert W. Bertucci 0 of 1599 precincts counted 0 0.00% No 0 0.00% 0 0.00% No Total 0 0.00% Pes 0 0.00% 0.00% No Total 0 0.00% Pes 0 0.00% 0.00% No Total 0 0.00% Yes 0 0.00% 0.00% No Total 0 0.00% Yes 0 0.00% 0.00% No Total 0 0.00% Pes 0 0.00% 0.00% No Total 0 0.00% Pes 0 0.00% 0.00% No Total 0 0.00% Raymond L. Jagielski 0 0.00% 0.00% 0.00% Pes 0 0.00% 0.00% 0.00% No 0 0.00% 0.00% 0.0	No		0	0.00%	
Yes 0 0.00% No Total 0 0.00% Robert W. Bertucci 0 of 1599 precincts counted 0 0.00% Yes 0 0.00% No Total 0 0.00% Yes 0 0.00% No 0 0.00% Yes 0 0.00% No 0 0.00% Yes 0 0.00% No 0 0.00% Total 0 0.00% No <td></td> <td>Total</td> <td>0</td> <td></td> <td></td>		Total	0		
No Total 0 0 0 0 0 0 0 0 0	Vincent Michael Gaughan	0 of 1599 precincts counted		0.00%	
Total No No No No No No No N	Yes		0	0.00%	
Robert W. Bertucci	No		0	0.00%	
Yes 0 0.00% No 0 0.00% Deborah Mary Dooling 0 of 1599 precincts counted 0.00% Yes 0 0.00% No 7 total 0 Timothy C. Evans 0 of 1599 precincts counted 0.00% Yes 0 0.00% No 7 total 0 Cheyrl D. Ingram 0 of 1599 precincts counted 0.00% Yes 0 0.00% No 7 total 0 Raymond L. Jagielski 0 of 1599 precincts counted 0.00% No 0 0.00% No 0 0.00% Raymond L. Jagielski 0 of 1599 precincts counted 0 0.00% No 0 0.00% 0.00% No 0 0.00% </td <td></td> <td>Total</td> <td>0</td> <td></td> <td></td>		Total	0		
No Total 0 0.00%	Robert W. Bertucci	0 of 1599 precincts counted		0.00%	
Deborah Mary Dooling 0 of 1599 precincts counted 0.00% Yes 0 0.00% No 0 0.00% Total 0 Yes 0 0.00% Yes 0 0.00% No 0 0.00% No 0 0.00% Yes 0 0.00% No 0 0.00% Total 0 0 0.00% No 0 0.00% Total 0 0 0.00% Total 0 0 0.00% 0 0.00% 0 0.00% 0 0.00% 0 0.00% 0 0.00% 0 0.00% 0 0.00%	Yes		0	0.00%	
Deborah Mary Dooling 0 of 1599 precincts counted 0 0.00% Yes 0 0.00% No Total 0 Timothy C. Evans 0 of 1599 precincts counted 0 0.00% Yes 0 0.00% 0 0.00% No Total 0 Cheyrl D. Ingram 0 of 1599 precincts counted 0 0.00% Yes 0 0.00% No 0 0.00% Total 0 Raymond L. Jagielski 0 of 1599 precincts counted 0 0.00% Yes 0 0.00% No 0 0.00% Total 0 Bertina E. Lampkin 0 of 1599 precincts counted 0 0.00%	No		0	0.00%	
Yes 0 0.00% No 0.00% Timothy C. Evans 0 of 1599 precincts counted 0.00% Yes 0 0.00% No 0 0.00% Yes 0 0.00% No 0 0.00% Yes 0 0.00% No 0 0.00% Raymond L. Jagielski 0 of 1599 precincts counted 0 0.00% Yes 0 0.00% No 0 0.00% Yes 0 0.00% No 0 0.00% Total 0 0.00% O 0.00% 0.00% 0.00% Total 0 0.00% O 0.00% 0.00% 0.00% Total 0 0.00% O 0.00% 0.00% 0.00%		Total	0		
No Total 0 0.00% Total 0 0.00% Yes 0 0.00% No 0 0.00% No Total 0 Total 0 0.00% No 0 0.00% Total 0 0.00% Yes 0 0.00% Yes 0 0.00% No 0 0.00% No 1599 precincts counted 0 0.00% No Total 0 Raymond L. Jagielski 0 of 1599 precincts counted 0 0.00% Yes 0 0.00% No 1599 precincts counted 0 0.00% Total 0 0.00% Total 0 0.00% No 0 0.00% Total 0	Deborah Mary Dooling	0 of 1599 precincts counted		0.00%	
Timothy C. Evans 0 of 1599 precincts counted 0.00% Yes 0 0.00% No 0 0.00% Total 0 Cheyrl D. Ingram 0 of 1599 precincts counted 0 0.00% Yes 0 0.00% No 0 0.00% No 0 0.00% No 0 0.00% Bertina E. Lampkin 0 of 1599 precincts counted 0.00%	Yes		0	0.00%	
Timothy C. Evans	No		0	0.00%	
Yes 0 0.00% No Total 0 Cheyrl D. Ingram 0 of 1599 precincts counted 0.00% Yes 0 0.00% No Total 0 Raymond L. Jagielski 0 of 1599 precincts counted 0.00% Yes 0 0.00% No 0 0.00% Total 0 0.00% Bertina E. Lampkin 0 of 1599 precincts counted 0.00%		Total	0		
No Total 0 0.00% Cheyrl D. Ingram 0 of 1599 precincts counted 0.00% Yes 0 0.00% No 0 0.00% Raymond L. Jagielski 0 of 1599 precincts counted 0.00% Yes 0 0.00% No 0 0.00% Total 0 0.00% Bertina E. Lampkin 0 of 1599 precincts counted 0.00%	Timothy C. Evans	0 of 1599 precincts counted		0.00%	
Cheyrl D. Ingram 0 of 1599 precincts counted 0.00% Yes 0 0.00% No 0 0.00% Total 0 Raymond L. Jagielski 0 of 1599 precincts counted 0.00% Yes 0 0.00% No 0 0.00% Total 0 Bertina E. Lampkin 0 of 1599 precincts counted 0.00%			0		
Cheyrl D. Ingram 0 of 1599 precincts counted 0.00% Yes 0 0.00% No 0 0.00% Total 0 Raymond L. Jagielski 0 of 1599 precincts counted 0.00% Yes 0 0.00% No 0 0.00% No 0 0.00% Bertina E. Lampkin 0 of 1599 precincts counted 0.00%	No			0.00%	
Yes 0 0.00% No 0 0.00% Raymond L. Jagielski 0 of 1599 precincts counted 0.00% Yes 0 0.00% No 0 0.00% Bertina E. Lampkin 0 of 1599 precincts counted 0.00%		Total	0		
No Total 0 0.00% Raymond L. Jagielski 0 of 1599 precincts counted 0.00% Yes 0 0.00% No 0 0.00% Bertina E. Lampkin 0 of 1599 precincts counted 0.00%	Cheyrl D. Ingram	0 of 1599 precincts counted		0.00%	
Raymond L. Jagielski 0 of 1599 precincts counted 0.00% Yes 0 0.00% No 0 0.00% Total 0 Bertina E. Lampkin 0 of 1599 precincts counted 0.00%			0		
Raymond L. Jagielski 0 of 1599 precincts counted 0.00% Yes 0 0.00% No 0 0.00% Total 0 Bertina E. Lampkin 0 of 1599 precincts counted 0.00%	No			0.00%	
Yes 0 0.00% No 0 0.00% Total 0 0.00% Bertina E. Lampkin 0 of 1599 precincts counted 0.00%		Total	0		
No Total 0 0.00% Bertina E. Lampkin 0 of 1599 precincts counted 0.00%	Raymond L. Jagielski	0 of 1599 precincts counted		0.00%	
Bertina E. Lampkin 0 of 1599 precincts counted 0.00%	Yes		0	0.00%	
Bertina E. Lampkin 0 of 1599 precincts counted 0.00%	No			0.00%	
		Total	0		
Yes 0 0.00%	Bertina E. Lampkin	0 of 1599 precincts counted		0.00%	
	Yes		0	0.00%	

			•
	0	0.00%	
Total	0		
0 of 1599 precincts counted		0.00%	
o composition of a second of the second of t	0		
Total	0		
0 of 1599 precincts counted		0.00%	
o di rodo prodinate dantea	0		
Total	0		
0 of 1599 precincts counted		0.00%	
,	0		
	0		
Total	0		
0 of 1599 precincts counted		0.00%	
	0		
	0		
Total	0		
0 of 1599 precincts counted		0.00%	
·	0		
	0	0.00%	
Total	0		
0 of 1599 precincts counted		0.00%	
	0	0.00%	
	0	0.00%	
Total	0		
0 of 1599 precincts counted		0.00%	
	0	0.00%	
	0	0.00%	
Total	0		
0 of 1599 precincts counted		0.00%	
	0	0.00%	
	0	0.00%	
Total	0		
0 of 1599 precincts counted		0.00%	
	0	0.00%	
	0	0.00%	
Total	0		
0 of 1599 precincts counted		0.00%	
	0	0.00%	
	Total O of 1599 precincts counted Total O of 1599 precincts counted	Total 0 0 of 1599 precincts counted Total 0 0 of 1599 precincts counted	Total 0 0 0 0 0 0 0 0 0 0 0 0 0 0 0 0 0 0 0

No		0	0.00%	
	Total	0		
Kathleen Mary Pantle	0 of 1599 precincts counted	d	0.00%	
Yes	·	0	0.00%	
No		0	0.00%	
	Total	0		
Kevin Michael Sheehan	0 of 1599 precincts counted	d	0.00%	
Yes		0	0.00%	
No		0	0.00%	
	Total	0		
John D. Turner, Jr.	0 of 1599 precincts counted	d	0.00%	
Yes		0	0.00%	
No		0	0.00%	
	Total	0		
LeRoy K. Martin, Jr.	0 of 1599 precincts counted	d	0.00%	
Yes		0	0.00%	
No		0	0.00%	
	Total	0		
Paula Marie Daleo	0 of 1599 precincts counted	d	0.00%	
Yes		0	0.00%	
No		0	0.00%	
	Total	0		
Laurence J. Dunford	0 of 1599 precincts counted	d	0.00%	
Yes		0	0.00%	
No		0	0.00%	
	Total	0		
Robert Balanoff	0 of 1599 precincts counted	d	0.00%	
Yes		0	0.00%	
No		0	0.00%	
	Total	0		
Jeanne R. Cleveland Bernstein	0 of 1599 precincts counted	d	0.00%	
Yes		0	0.00%	
No		0	0.00%	
	Total	0		
Kathleen Marie Burke	0 of 1599 precincts counted	d	0.00%	
Yes		0	0.00%	
No		0	0.00%	
	Total	0		
Kay Marie Hanlon	0 of 1599 precincts counted	d	0.00%	
Yes		0	0.00%	

No		0	0.00%
	Total	0	
Thomas J. Kelley	0 of 1599 precincts counted		0.00%
Yes		0	0.00%
No		0	0.00%
	Total	0	
Clare Elizabeth McWilliams	0 of 1599 precincts counted		0.00%
Yes		0	0.00%
No		0	0.00%
	Total	0	
Mary Lane Mikva	0 of 1599 precincts counted		0.00%
Yes		0	0.00%
No		0	0.00%
	Total	0	
Patrick T. Murphy	0 of 1599 precincts counted		0.00%
Yes	·	0	0.00%
No		0	0.00%
	Total	0	
Timothy Patrick Murphy	0 of 1599 precincts counted		0.00%
Yes	·	0	0.00%
No		0	0.00%
	Total	0	
Jim Ryan	0 of 1599 precincts counted		0.00%
Yes	·	0	0.00%
No		0	0.00%
	Total	0	
Edward "Ed" Washington, II	0 of 1599 precincts counted		0.00%
Yes		0	0.00%
No		0	0.00%
	Total	0	
Thaddeus L. Wilson	0 of 1599 precincts counted		0.00%
Yes	·	0	0.00%
No		0	0.00%
	Total	0	
John C. Griffin	0 of 1599 precincts counted		0.00%
Yes	, , , , , , , , , , , , , , , , , , , ,	0	0.00%
No		0	0.00%
	Total	0	
Daniel James Pierce	0 of 1599 precincts counted		0.00%
Yes	o or 1399 precincts counted	0	0.00%
1 63		U	0.0076

No		0	0.00%	
	Total	0		
Allen F. Murphy	0 of 1599 precincts counted		0.00%	
Yes	7 3 p	0	0.00%	
No		0	0.00%	
	Total	0		
	0.44500		0.000/	
William H. Hooks	0 of 1599 precincts counted	_	0.00%	
Yes		0	0.00%	
No	Total	0	0.00%	
	Total	0		
Thomas V. Lyons	0 of 1599 precincts counted		0.00%	
Yes		0	0.00%	
No		0	0.00%	
	Total	0		
Raymond W. Mitchell	0 of 1599 precincts counted		0.00%	
Yes		0	0.00%	
No		0	0.00%	
	Total	0		
Edward Harmening	0 of 1599 precincts counted		0.00%	
Yes	o or 1599 precincts counted	0	0.00%	
No		0	0.00%	
INO	Total	0	0.00%	
		-		
Daniel Malone	0 of 1599 precincts counted		0.00%	
Yes		0	0.00%	
No		0	0.00%	
	Total	0		
Geary W. Kull	0 of 1599 precincts counted		0.00%	
Yes		0	0.00%	
No		0	0.00%	
	Total	0		
John P. Callahan, Jr.	0 of 1599 precincts counted		0.00%	
Yes	7 3 p	0	0.00%	
No		0	0.00%	
	Total	0		
	0.44500		0.000/	
Steven James Bernstein	0 of 1599 precincts counted	_	0.00%	
Yes		0	0.00%	
No	Total	0	0.00%	
	Total	0		
Bonita Coleman	0 of 1599 precincts counted		0.00%	
Yes		0	0.00%	

No		0	0.00%	
	Total	0		
Ann Finley Collins	0 of 1599 precincts cou	nted	0.00%	
Yes	·	0	0.00%	
No		0	0.00%	
	Total	0		
Daniel J. Gallagher	0 of 1599 precincts cour	nted	0.00%	
Yes	,	0	0.00%	
No		0	0.00%	
	Total	0		
Sharon O. Johnson	0 of 1599 precincts cour	nted	0.00%	
Yes	,	0	0.00%	
No		0	0.00%	
	Total	0		
Linzey D. Jones	0 of 1599 precincts cour	nted	0.00%	
Yes	o or root production	0	0.00%	
No		0	0.00%	
	Total	0		
Terry MacCarthy	0 of 1599 precincts cour	nted	0.00%	
Yes		0	0.00%	
No		0	0.00%	
	Total	0		
Sandra G. Ramos	0 of 1599 precincts cour	nted	0.00%	
Yes	•	0	0.00%	
No		0	0.00%	
	Total	0		
Susan Kennedy Sullivan	0 of 1599 precincts cour	nted	0.00%	
Yes	·	0	0.00%	
No		0	0.00%	
	Total	0		
Countywide, Merge Offices	0 of 1599 precincts cour	nted	0.00%	
YES		0	0.00%	
NO		0	0.00%	
	Total	0		
Countywide, Earned Sick Time	0 of 1599 precincts cou	nted	0.00%	
YES		0	0.00%	
NO		0	0.00%	
	Total	0		
Village of Barrington, Construct Underpass	0 of 6 precincts counted	i	0.00%	
YES		0	0.00%	

NO		0	0.00%	
	Total	0		
Village of Broadview, Term Limits	0 of 6 precincts counted		0.00%	
YES	·	0	0.00%	
NO		0	0.00%	
	Total	0		
Village of Brookfield, Issue Bonds	0 of 12 precincts counted		0.00%	
YES	·	0	0.00%	
NO		0	0.00%	
	Total	0		
Village of Burr Ridge, Increase Limiting Rate	0 of 6 precincts counted		0.00%	
YES	·	0	0.00%	
NO		0	0.00%	
	Total	0		
City of Calumet City, Tavern Hours	0 of 24 precincts counted		0.00%	
YES		0	0.00%	
NO		0	0.00%	
	Total	0		
City of Calumet City, Pensions	0 of 24 precincts counted		0.00%	
YES		0	0.00%	
NO		0	0.00%	
	Total	0		
City of Calumet City, Term Limits	0 of 24 precincts counted		0.00%	
YES		0	0.00%	
NO		0	0.00%	
	Total	0		
Town of Cicero, Consolidate Park Districts	0 of 32 precincts counted		0.00%	
YES		0	0.00%	
NO		0	0.00%	
	Total	0		
Town of Cicero, Free Skate Night	0 of 32 precincts counted		0.00%	
YES		0	0.00%	
NO		0	0.00%	
	Total	0		
Town of Cicero, Consolidate Library	0 of 32 precincts counted		0.00%	
YES		0	0.00%	
NO		0	0.00%	
	Total	0		
Village of Crestwood, Term Limits	0 of 9 precincts counted		0.00%	
YES		0	0.00%	

NO		0	0.00%	
	Total	0		
City of Harvey, Term Limits	0 of 18 precincts counted		0.00%	
YES		0	0.00%	
NO		0	0.00%	
	Total	0		
Village of Maywood, Video Gaming Liquor Licenses	0 of 17 precincts counted		0.00%	
YES		0	0.00%	
NO		0	0.00%	
	Total	0		
Village of Merrionette Park, Part Time Fire Dept.	0 of 1 precincts counted		0.00%	
YES		0	0.00%	
NO		0	0.00%	
	Total	0		
Village of Merrionette Park, Full Time Fire Dept.	0 of 1 precincts counted		0.00%	
YES		0	0.00%	
NO		0	0.00%	
	Total	0		
Village of Merrionette Park, Dog Park	0 of 1 precincts counted		0.00%	
YES		0	0.00%	
NO		0	0.00%	
	Total	0		
Village of Olympia Fields, Sales Tax	0 of 5 precincts counted		0.00%	
YES		0	0.00%	
NO		0	0.00%	
	Total	0		
Village of Westchester, Increase Limiting Rate	0 of 13 precincts counted		0.00%	
YES		0	0.00%	
NO		0	0.00%	
	Total	0		
Village of Western Springs, Issue Bonds	0 of 12 precincts counted		0.00%	
YES		0	0.00%	
NO		0	0.00%	
	Total	0		
Village of Willow Springs, Red Light Cameras	0 of 7 precincts counted		0.00%	
YES		0	0.00%	
NO		0	0.00%	
	Total	0		
Village of Willow Springs, Speed Cameras	0 of 7 precincts counted		0.00%	
YES		0	0.00%	

General Election				November 8, 2016
NO		0	0.00%	
	Total	0		
Village of Willow Springs, Police Operations	0 of 7 precincts counted		0.00%	
YES		0	0.00%	
NO		0	0.00%	
	Total	0		
Berwyn Township, Fossil Fuel	0 of 32 precincts counted		0.00%	
YES		0	0.00%	
NO		0	0.00%	
	Total	0		
Berwyn Township, Climate Change	0 of 32 precincts counted		0.00%	
YES		0	0.00%	
NO		0	0.00%	
	Total	0		
Oak Park Township, 2nd Amendment	0 of 37 precincts counted		0.00%	
YES		0	0.00%	
NO		0	0.00%	
	Total	0		
Orland Township, Transfer Territory	0 of 75 precincts counted		0.00%	
YES		0	0.00%	
NO		0	0.00%	
	Total	0		
Orland Township, Climate Change	0 of 75 precincts counted		0.00%	
YES		0	0.00%	
NO		0	0.00%	
	Total	0		
Proviso Township, Amend Constitution	0 of 102 precincts counted		0.00%	
YES		0	0.00%	
NO		0	0.00%	
	Total	0		
Proviso Township, Fossil Fuels	0 of 102 precincts counted		0.00%	
YES		0	0.00%	
NO		0	0.00%	
	Total	0		
Proviso Township, Climate Change	0 of 102 precincts counted		0.00%	
YES		0	0.00%	
NO		0	0.00%	
	Total	0		
Thornton Township, Mental Health	0 of 123 precincts counted		0.00%	
YES		0	0.00%	

	0	0.00%	
Total	0		
0 of 123 precincts counted		0.00%	
	0	0.00%	
	0	0.00%	
Total	0		
0 of 123 precincts counted		0.00%	
	0	0.00%	
	0	0.00%	
Total	0		
0 of 92 precincts counted		0.00%	
	0	0.00%	
	0	0.00%	
Total	0		
0 of 76 precincts counted		0.00%	
	0	0.00%	
	0	0.00%	
Total	0		
0 of 10 precincts counted		0.00%	
	0	0.00%	
	0	0.00%	
Total	0		
0 of 21 precincts counted		0.00%	
	0	0.00%	
	0	0.00%	
Total	0		
0 of 39 precincts counted		0.00%	
	0		
		0.00%	
Total	0		
0 of 3 precincts counted		0.00%	
	0	0.00%	
		0.00%	
Total	0		
0 of 10 precincts counted		0.00%	
	0	0.00%	
	0	0.00%	
Total	0		
0 of 21 precincts counted		0.00%	
	0	0.00%	
	Total O of 123 precincts counted Total O of 92 precincts counted Total O of 76 precincts counted Total O of 10 precincts counted Total O of 21 precincts counted Total O of 39 precincts counted Total O of 3 precincts counted Total O of 3 precincts counted Total O of 1 precincts counted	Total 0 0 of 123 precincts counted Total 0 Total 0 0 of 123 precincts counted Total 0 Total 0 0 of 92 precincts counted Total 0 Total 0 0 of 76 precincts counted Total 0 0 of 10 precincts counted Total 0 Total 0 O of 39 precincts counted Total 0 O of 39 precincts counted Total 0 Total 0 O of 39 precincts counted Total 0 Total 0 O of 10 precincts counted	Total 0 0 of 123 precincts counted 0.00% 0 0.00% 0.00% Total 0 0 of 123 precincts counted 0.00% 0 0.00% 0.00% Total 0 0 0 of 92 precincts counted 0.00% 0 0 0.00% 0.00% Total 0 0 0 0.00% 0.00% Total 0 0 of 10 precincts counted 0.00% Total 0 0 of 21 precincts counted 0.00% Total 0 0 of 39 precincts counted 0.00% Total 0 0 of 3 precincts counted 0.00% Total 0 0 of 3 precincts counted 0.00% 0 of 0.00% 0.00% 0 of 0.00% 0.00% 0 of 0.00% 0.00% 0 of 0.00% 0.00% 0 of 10 precincts counted 0.00% 0 of 0.00% 0.00% 0 of 21 precincts counted 0.00% <td< td=""></td<>

NO		0	0.00%	
	Total	0		
School District 118, Issue Bonds	0 of 21 precincts counted		0.00%	
YES		0	0.00%	
NO		0	0.00%	
	Total	0		
School District 181, Issue Bonds	0 of 4 precincts counted		0.00%	
YES		0	0.00%	
NO		0	0.00%	
	Total	0		
High School District 200, Issue Bonds	0 of 45 precincts counted		0.00%	
YES		0	0.00%	
NO		0	0.00%	
	Total	0		